

Texas Department of State Health Services

2020 DSHS Arbovirus Activity Report Week #53 (ending January 2, 2021) Report Date: Jan 5, 2021

Table 1. 2020 Arbovirus Activity Summary, Texas, Week 53

	Positive				Human									
Arbovirus	Mosquito Pools	Avian	Equine	Sentinel Chicken	Febrile Illness	Neurologic Illness	Severe Dengue	TOTAL (HUMAN)	Deaths	PVD ²	TOTAL			
California Serogroup ¹								0			0			
Chikungunya					3			3			3			
Dengue					44			44			44			
Eastern Equine Encephalitis								0			0			
St. Louis Encephalitis	16			1		2		2			19			
West Nile	1389	1	4	3	10	59		69	15	30	1466			
Zika								0			0			
TOTAL REPORTS	1405	1	4	4	57	61	0	118	15	30	1532			

¹California Serogroup includes California encephalitis, Jamestown Canyon, Keystone, La Crosse, snowshoe hare, and trivittatus viruses. ²PVD - Presumptive viremic blood donors are people who had no symptoms at the time of donating blood through a blood collection agency, but whose blood tested positive when screened for the presence of West Nile virus or Zika virus. Unless they meet the case reporting criteria, they are not counted as a case for official reporting purposes and are not included in the "Total" column.

Note: Human mortality from arboviral conditions is aggregated and reported monthly once documentation has been received and verified. For more detailed information about West Nile virus, including past weekly and annual reports, please visit <u>http://www.dshs.texas.gov/idcu/disease/arboviral/westNile/</u>

For more detailed information about Zika, please visit http://www.texaszika.org/

County		KV*	DENV**			ZIK	V*	COUNTY TOTAL	
County	М	Н	М	Н	M H PVD‡		PVD‡	COUNTITOTAL	
Bastrop				1				1	
Bexar				1				1	
Brazos				1				1	
Cameron				2				2	
Collin				1				1	
Dallas				1				1	
Ector				1				1	
Fort Bend				2				2	
Harris				3				3	
Hays				1				1	
Hidalgo				14				14	
Travis				2				2	
Webb				14				14	
Total Number of Reports	0	3	0	44	0	0	0	47	

Table 2. 2020 Aedes-Associated Arbovirus Activity by County⁺, Week 53

M - mosquito H- human

CHIKV - Chikungunya Virus

DENV - Dengue Virus

ZIKV - Zika Virus

*All reported cases are imported.

**Includes cases transmitted by mosquitoes in Texas: Hidalgo County (5), Webb County (4).

+County level data is not reported for conditions with <5 cases reported in a year.

‡PVDs are not included in the "County Total" column.

	C/	4L	EEEV				SLEV											
County													Н				COUNTY TOTAL	
•	М	Н	М	E	SC	Н	М	SC	Н	М	A	E	SC	WNF	WNND	PVD ⁺	TOTAL	
Bexar										2							0	2
Blanco															1		1	1
Brazoria										1							0	1
Brazos										4					1		1	5
Cameron							1								1		1	2
Coke																1	0	0
Collin										53				1	3		4	57
Colorado															1		1	1
Dallas										481				5	13	4	18	499
Denton										53					5	2	5	58
Ellis															1		1	1
El Paso							3			6							0	9
Erath												1					0	1
Galveston								1					3				0	4
Hardeman												1					0	1
Harris										23	1				1		1	25
Hidalgo									1						2		2	3
Hood															2	1	2	2
Hunt										1							0	1
Jefferson																2	0	0
Johnson										11							0	11
Jones												1					0	1
Kleberg							5		1								0	6
Lubbock							2			4							0	6
McLennan															1		1	1
Montgomery										102				2	3	4	5	107
Nueces							5			2							0	7
Orange														1	1	2	2	2
Red River															1		1	1
Tarrant										592				1	15	12	16	608
Taylor												1					0	1
Travis										36					4	1	4	40
Webb										1							0	1
Williamson										17					3	1	3	20
Total Number of Reports	0	0	0	0	0	0	16	1	2	1389	1	4	3	10	59	30	69	1485

Table 3. 2020 Other Arbovirus Activity by County[†], Week 53

M - mosquito A-avian E-equine SC- sentinel chicken H- human WNF - West Nile Fever WNND - West Nile Neuroinvasive Disease

CAL - California Serogroup Viruses

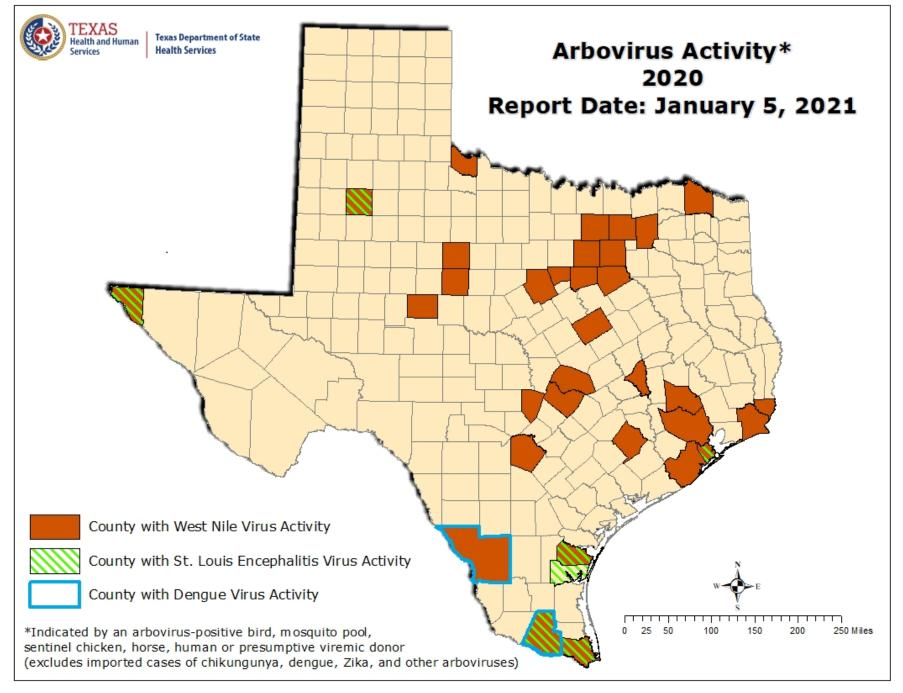
EEEV - Eastern Equine Encephalitis Virus

SLEV - St. Louis Encephalitis Virus

WNV - West Nile Virus

[†]PVDs are not included in any of the "total" columns.

Figure 1. Texas Counties Reporting Arbovirus Activity, Week 53



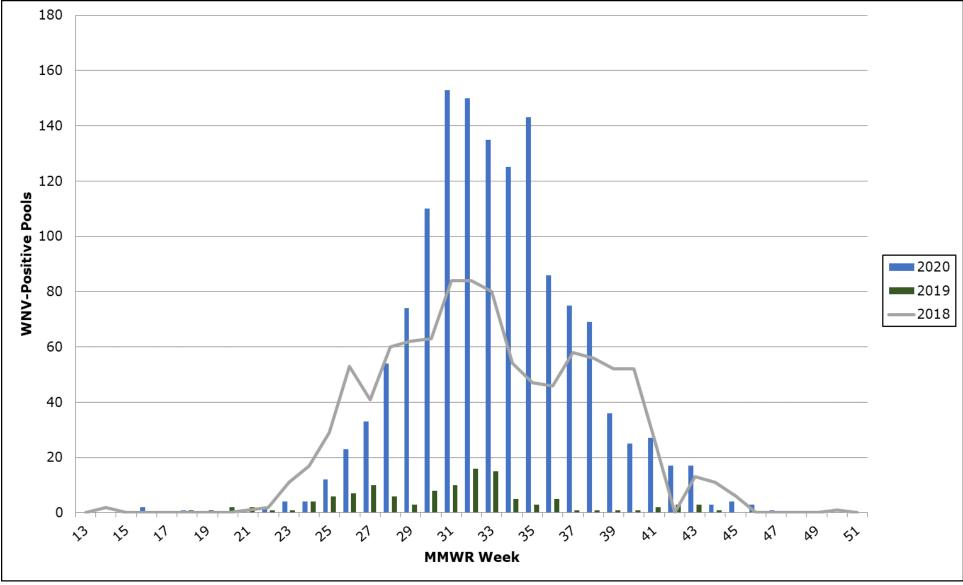


Figure 2. WNV-Positive Mosquito Pools Reported in Texas, by MMWR Week of Collection, 2018-2020, Week 53

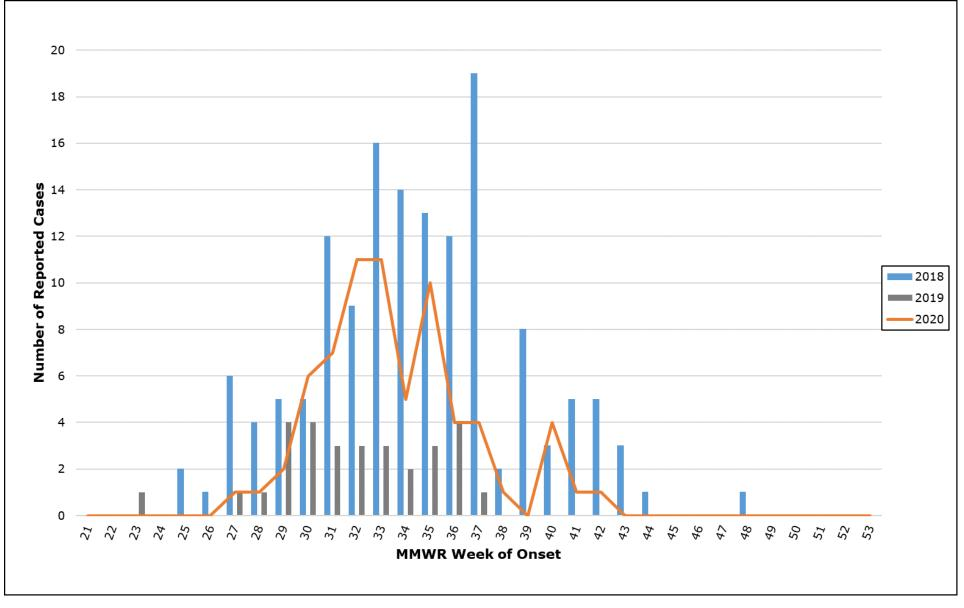


Figure 3. Human Cases of West Nile Virus Reported in Texas, by MMWR Week of Onset, 2018-2020, Week 53