

Texas Department of State Health Services

2021 DSHS Arbovirus Activity Report Week #35 (ending September 4, 2021) Report Date: September 8, 2021

Table 1. 2021 Arbovirus Activity Summary, Texas, Week 35

Arbovirus	Positive Mosquito Pools	Avian	Equine	Sentinel Chicken	Human								
					Febrile Illness	Neurologic Illness	Severe Dengue	TOTAL (HUMAN)	Deaths	PVD ²			
California Serogroup ¹								0					
Chikungunya								0					
Dengue					3			3					
Eastern Equine Encephalitis	1		1					0					
St. Louis Encephalitis	30							0					
West Nile	1050	10	1	1	2	12		14	2	25			
Zika								0					
TOTAL REPORTS	1081	10	2	1	5	12	0	17	2	25			

¹California Serogroup includes California encephalitis, Jamestown Canyon, Keystone, La Crosse, snowshoe hare, and trivittatus viruses.

²PVD - Presumptive viremic blood donors are people who had no symptoms at the time of donating blood through a blood collection agency, but whose blood tested positive when screened for the presence of West Nile virus or Zika virus. Unless they meet the case reporting criteria, they are not counted as a case for official reporting purposes and are not included in the "Total (HUMAN)" column.

Note: Human mortality from arboviral conditions is aggregated and reported monthly once documentation has been received and verified. For more detailed information about West Nile virus, including past weekly and annual reports, please visit

http://www.dshs.texas.gov/idcu/disease/arboviral/westNile/

For more detailed information about Zika, please visit http://www.texaszika.org/

Table 2. 2021 Aedes-Associated Arbovirus Activity by County[†], Week 35

County	CH	IKV	DE	NV*	ZIKV				
County	М	Н	М	Н	М	Н	PVD		
Montgomery				1		-			
Tarrant				1					
Travis				1					
Total Number of Reports	0	0	0	3	0	0	0		

M - mosquito H- human

CHIKV - Chikungunya Virus

DENV - Dengue Virus

ZIKV - Zika Virus

* All reported cases are imported.

[†]County level data is not reported for conditions with <5 cases reported in a year.

	CAL		EEEV			SLEV			WNV								
County														Н			
	М	Н	М	E	SC	Н	М	SC	Н	М	A	Е	SC	WNF	WNND	PVD‡	TOTAL
Bexar										1					1	1	1
Brazoria										7							0
Brazos										9							0
Cameron										1							0
Carson										0						1	0
Childress										0						1	0
Collin										32							0
Cooke										1							0
Dallas										250				1	7	2	8
Denton										36					1		1
El Paso							25			27						1	0
Ellis										7						1	0
Fort Bend										9						1	0
Galveston							5			4			1		1	1	1
Harris										283	10					10	0
Hood										0		1					0
Hunt										10							0
Jasper				1						0							0
Johnson										41						1	0
Kleberg										5							0
Montgomery										98					2	1	2
Nueces										21							0
Orange			1							0							0
Parker										0						1	0
Potter										0						1	0
Randall										0						1	0
Tarrant										189				1		1	1
Travis										4							0
Wichita										8							0
Williamson										7							0
Total Number of Reports	0	0	1	1	0	0	30	0	0	1050	10	1	1	2	12	25	14

Table 3. 2021 Other Arbovirus Activity by County[†], Week 35

M - mosquito A-avian E-equine SC- sentinel chicken H- human WNF - West Nile Fever WNND - West Nile Neuroinvasive Disease CAL - California Serogroup Viruses

EEEV - Eastern Equine Encephalitis Virus

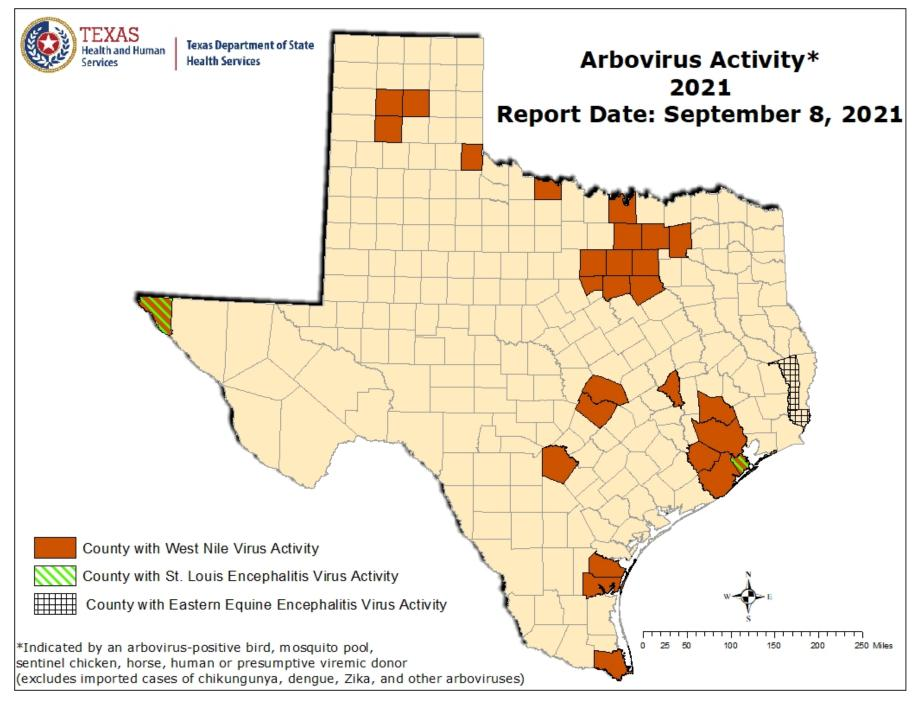
SLEV - St. Louis Encephalitis Virus

WNV - West Nile Virus

[†]County level data is not reported for conditions with <5 cases reported in a year.

‡PVDs are not included in the "Total" column.





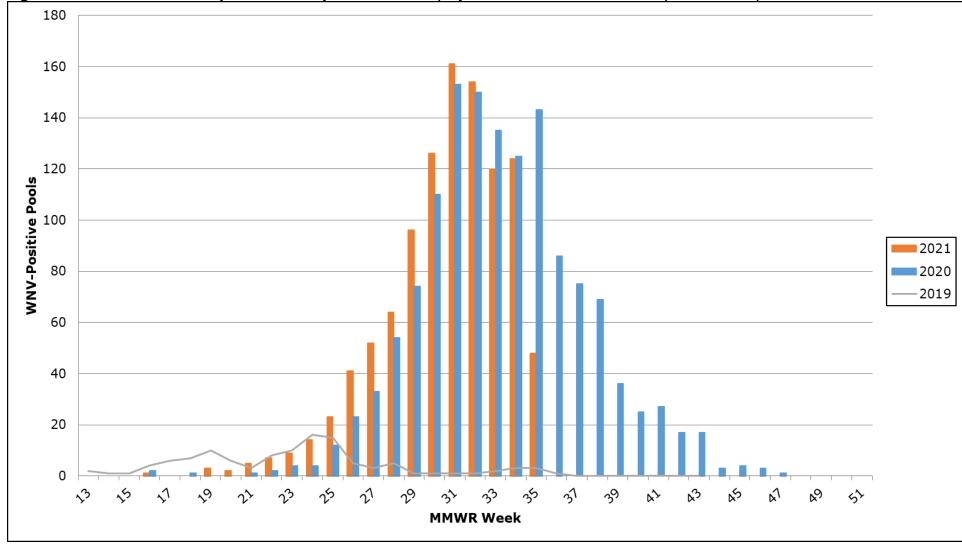


Figure 2. WNV-Positive Mosquito Pools Reported in Texas, by MMWR Week of Collection, 2019-2021, Week 35

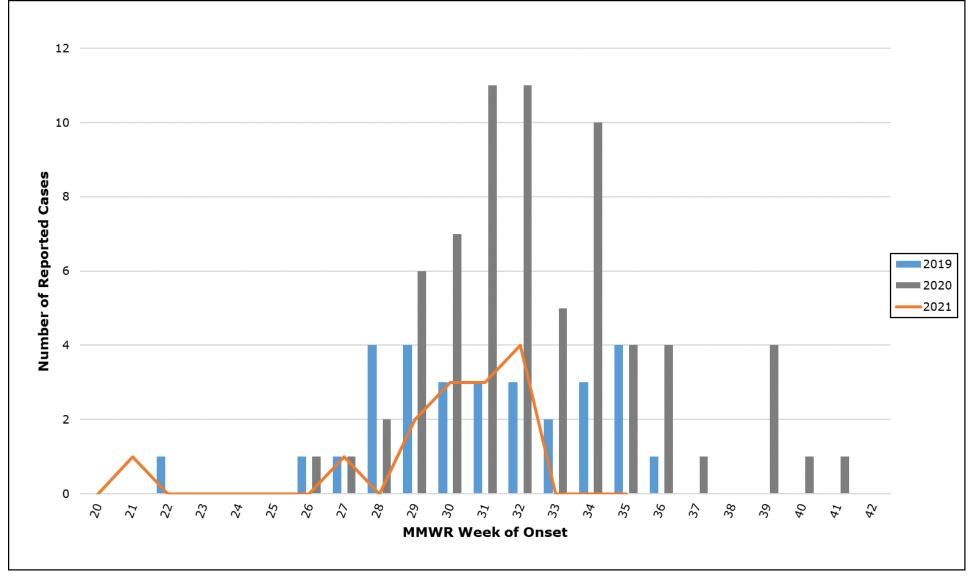


Figure 3. Human Cases of West Nile Virus Reported in Texas, by MMWR Week of Onset, 2019-2021, Week 35