

# Texas Department of State Health Services

2021 DSHS Arbovirus Activity Report Week #44 (ending November 6, 2021) Report Date: November 9, 2021

#### Table 1. 2021 Arbovirus Activity Summary, Texas, Week 44

Arbovirus	Positive				Human										
	Mosquito Pools	Avian	Equine	Sentinel Chicken	Febrile Illness	Neurologic Illness	Severe Dengue	TOTAL (HUMAN)	Deaths	PVD <sup>2</sup>					
California Serogroup <sup>1</sup>								0							
Chikungunya								0							
Dengue					6		1	7							
Eastern Equine Encephalitis	2		6					0							
St. Louis Encephalitis	34			4				0							
West Nile	1508	10	6	5	8	39		47	4	46					
Zika								0							
TOTAL REPORTS	1544	10	12	9	14	39	1	54	4	46					

<sup>1</sup>California Serogroup includes California encephalitis, Jamestown Canyon, Keystone, La Crosse, snowshoe hare, and trivittatus viruses.

<sup>2</sup>PVD - Presumptive viremic blood donors are people who had no symptoms at the time of donating blood through a blood collection agency, but whose blood tested positive when screened for the presence of West Nile virus or Zika virus. Unless they meet the case reporting criteria, they are not counted as a case for official reporting purposes and are not included in the "Total (HUMAN)" column.

Note: Human mortality from arboviral conditions is aggregated and reported monthly once documentation has been received and verified. For more detailed information about West Nile virus, including past weekly and annual reports, please visit http://www.dshs.texas.gov/idcu/disease/arboviral/westNile/

For more detailed information about Zika, please visit <a href="http://www.texaszika.org/">http://www.texaszika.org/</a>

County	CH	IKV	DE	NV*	ZIKV					
County	М	Н	М	Н	М	Н	PVD			
Bexar				1		-	_			
Brazoria				1						
Collin				1						
Denton				1						
Montgomery				1						
Tarrant				1						
Travis				1						
Total Number of Reports	0	0	0	7	0	0	0			

### Table 2. 2021 Aedes-Associated Arbovirus Activity by County<sup>+</sup>, Week 44

M - mosquito H- human

CHIKV - Chikungunya Virus

DENV - Dengue Virus

ZIKV - Zika Virus

\* All reported cases are imported.

<sup>†</sup>County level data is not reported for conditions with <5 cases reported in a year.

	CAL		EEEV				SLEV			WNV								
County				_	66		M S	66	SC H			-		Н				
	М	Н	М	E	SC	Н		SC		М	A	E	SC	WNF WNF	WNND	PVD‡	TOTAL	
Armstrong										0						1	0	
Bexar										1					1	1	1	
Bowie				2						0							0	
Brazoria										10					1		1	
Brazos										10						1	0	
Cameron										2							0	
Carson										0						2	0	
Childress										0						1	0	
Collin										51						3	0	
Cooke										1							0	
Dallas										342				3	16	3	19	
Denton										55					2		2	
El Paso							27			74					5	4	5	
Ellis										9						1	0	
Fort Bend										11					1	1	1	
Freestone										0		1					0	
Galveston							5	4		5			5	1	2	3	3	
Grayson										1							0	
Harris				1						324	10					12	0	
Henderson				1						0							0	
Hood										0		1					0	
Hunt										18							0	
Jasper			1	1						0							0	
Johnson										56						1	0	
Kleberg										9							0	
Leon				1						0							0	
Lubbock							2			38		2			1	2	1	
Montgomery										121					2	1	2	
Nueces										25							0	
Ochiltree										0						1	0	
Orange			1							0							0	
Parker										0	I					1	0	
Parmer										0	I			1			1	
Potter										1						2	0	
Randall										0				1	1	3	2	
Reeves										0		1					0	
Scurry										0		1					0	

## Table 3. 2021 Other Arbovirus Activity by County<sup>+</sup>, Week 44

Tarrant										317				2	2	2	4
Taylor										1							0
Travis										8					3		3
Wichita										9							0
Williamson										9						1	0
Yoakum										0					1	0	1
Total Number of Reports	0	0	2	6	0	0	34	4	0	1508	10	6	5	8	38	47	46

M - mosquito A-avian E-equine SC- sentinel chicken H- human WNF - West Nile Fever WNND - West Nile Neuroinvasive Disease

CAL - California Serogroup Viruses

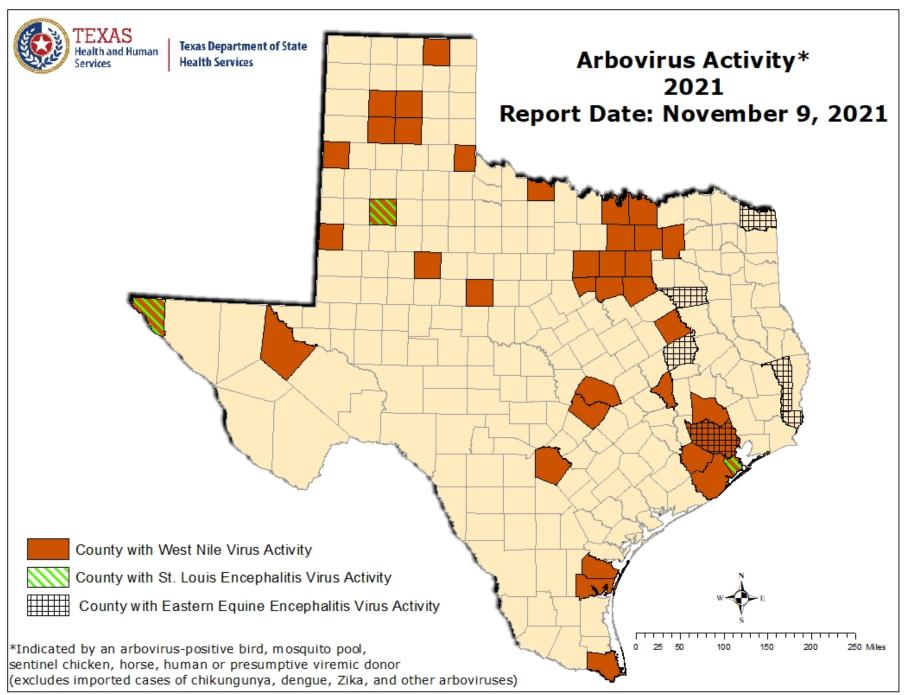
EEEV - Eastern Equine Encephalitis Virus

SLEV - St. Louis Encephalitis Virus

WNV - West Nile Virus

<sup>†</sup>County level data is not reported for conditions with <5 cases reported in a year. <sup>‡</sup>PVDs are not included in the "Total" column.





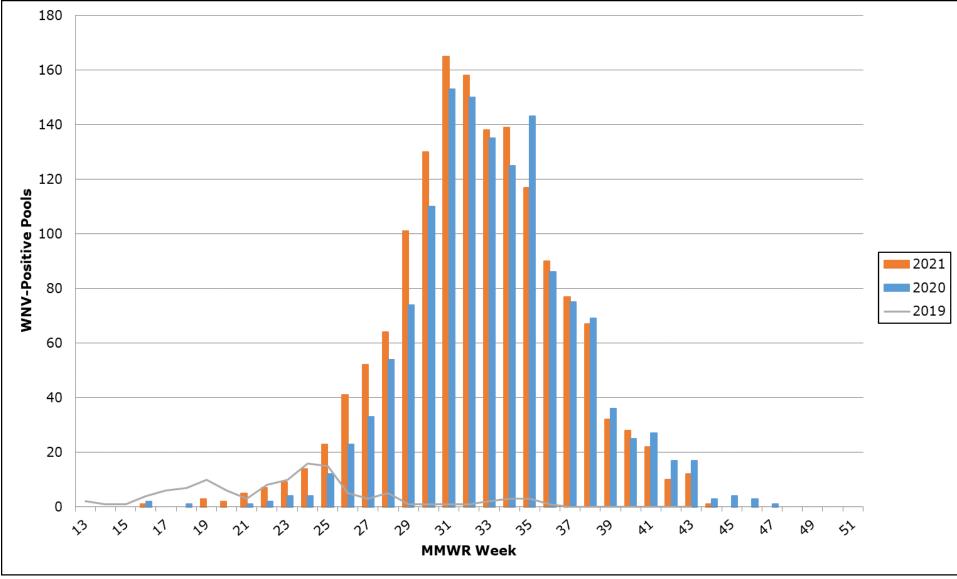
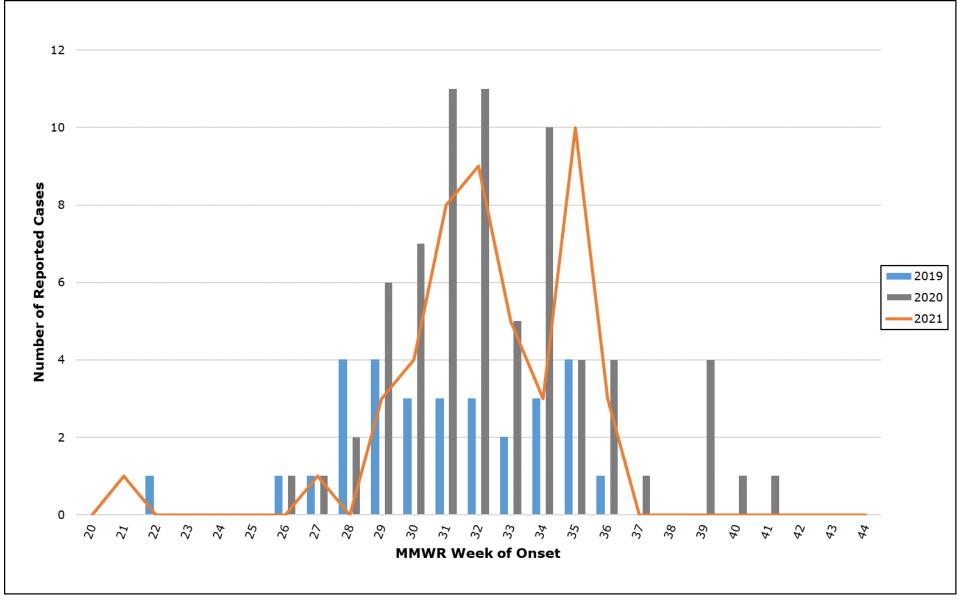


Figure 2. WNV-Positive Mosquito Pools Reported in Texas, by MMWR Week of Collection, 2019-2021, Week 44



## Figure 3. Human Cases of West Nile Virus Reported in Texas, by MMWR Week of Onset, 2019-2021, Week 44