

Texas Department of State Health Services

2021 DSHS Arbovirus Activity Report Week #40 (ending October 9, 2021) Report Date: October 12, 2021

Table 1. 2021 Arbovirus Activity Summary, Texas, Week 40

Arbovirus	Positive				Human										
	Mosquito Pools	Avian	Equine	Sentinel Chicken	Febrile Illness	Neurologic Illness	Severe Dengue	TOTAL (HUMAN)	Deaths	PVD ²					
California Serogroup¹								0							
Chikungunya								0							
Dengue					4			4							
Eastern Equine Encephalitis	2		3					0							
St. Louis Encephalitis	34			4				0							
West Nile	1448	10	5	5	7	26		33	3	38					
Zika								0							
TOTAL REPORTS	1484	10	8	9	11	26	0	37	3	38					

¹California Serogroup includes California encephalitis, Jamestown Canyon, Keystone, La Crosse, snowshoe hare, and trivittatus viruses.

²PVD - Presumptive viremic blood donors are people who had no symptoms at the time of donating blood through a blood collection agency, but whose blood tested positive when screened for the presence of West Nile virus or Zika virus. Unless they meet the case reporting criteria, they are not counted as a case for official reporting purposes and are not included in the "Total (HUMAN)" column.

Note: Human mortality from arboviral conditions is aggregated and reported monthly once documentation has been received and verified. For more detailed information about West Nile virus, including past weekly and annual reports, please visit http://www.dshs.texas.gov/idcu/disease/arboviral/westNile/

For more detailed information about Zika, please visit http://www.texaszika.org/

Table 2. 2021 Aedes-Associated Arbovirus Activity by County⁺, Week 40

County	CH	IKV	DE	NV*	ZIKV				
County	М	Н	М	Н	М	Н	PVD		
Collin				1					
Montgomery				1					
Tarrant				1					
Travis				1					
Total Number of Reports	0	0	0	4	0	0	0		

M - mosquito H- human

CHIKV - Chikungunya Virus

DENV - Dengue Virus

ZIKV - Zika Virus

* All reported cases are imported.

[†]County level data is not reported for conditions with <5 cases reported in a year.

		CAL EEEV						SLEV		WNV								
County				_					Н		_	_		Н				
	М	Н	М	E	SC	Н	М	SC		М	A	E	SC	WNV WNF	WNND	PVD‡	TOTAL	
Armstrong										0						1	0	
Bexar										1					1	1	1	
Brazoria										8							0	
Brazos										10						1	0	
Cameron										2							0	
Carson										0						2	0	
Childress										0						1	0	
Collin										45						1	0	
Cooke										1							0	
Dallas										331				3	12	2	15	
Denton										52					1		1	
El Paso							27			74					3	3	3	
Ellis										9						1	0	
Fort Bend										11					1	1	1	
Freestone										0		1					0	
Galveston							5	4		5			5	1	1	2	2	
Grayson										1							0	
Harris										319	10					11	0	
Henderson				1						0							0	
Hood										0		1					0	
Hunt	_									18							0	
Jasper			1	1						0							0	
Johnson										56						1	0	
Kleberg										8							0	
Leon				1						0							0	
Lubbock							2			38		2			1	1	1	
Montgomery										118					2	1	2	
Nueces										25							0	
Ochiltree										0						1	0	
Orange			1							0							0	
Parker										0						1	0	
Parmer										0				1			1	
Potter										0						2	0	
Randall										0						3	0	
Reeves										0		1					0	
Tarrant										293				2	1	1	3	
Taylor										1							0	

Table 3. 2021 Other Arbovirus Activity by County⁺, Week 40

Travis										5					3		3
Wichita										9							0
Williamson										8							0
Total Number of Reports	0	0	2	3	0	0	34	4	0	1448	10	5	5	7	26	38	33

M - mosquito A-avian E-equine SC- sentinel chicken H- human WNF - West Nile Fever WNND - West Nile Neuroinvasive Disease

CAL - California Serogroup Viruses

EEEV - Eastern Equine Encephalitis Virus

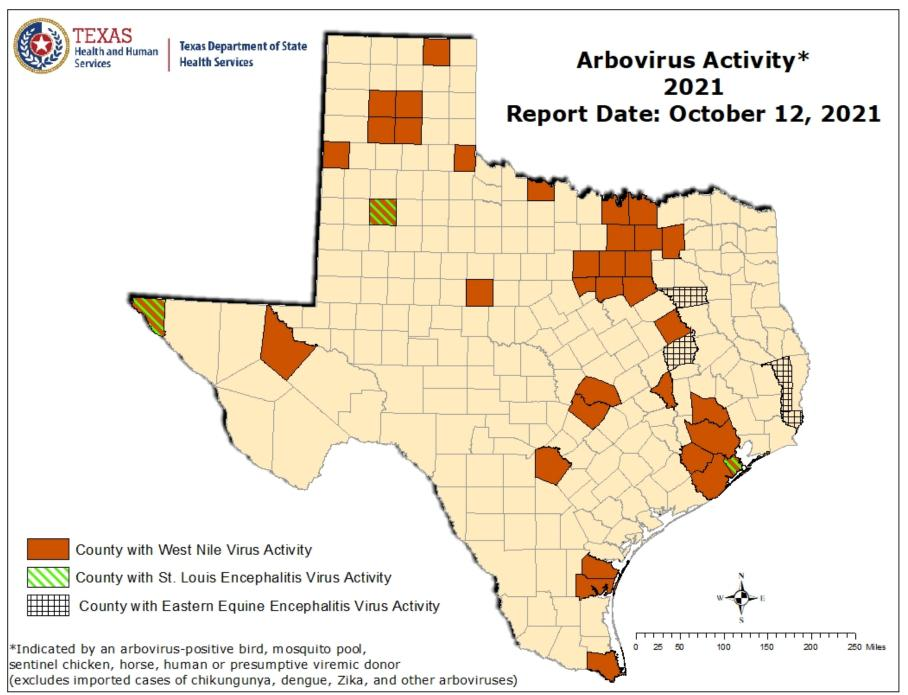
SLEV - St. Louis Encephalitis Virus

WNV - West Nile Virus

[†]County level data is not reported for conditions with <5 cases reported in a year.

‡PVDs are not included in the "Total" column.





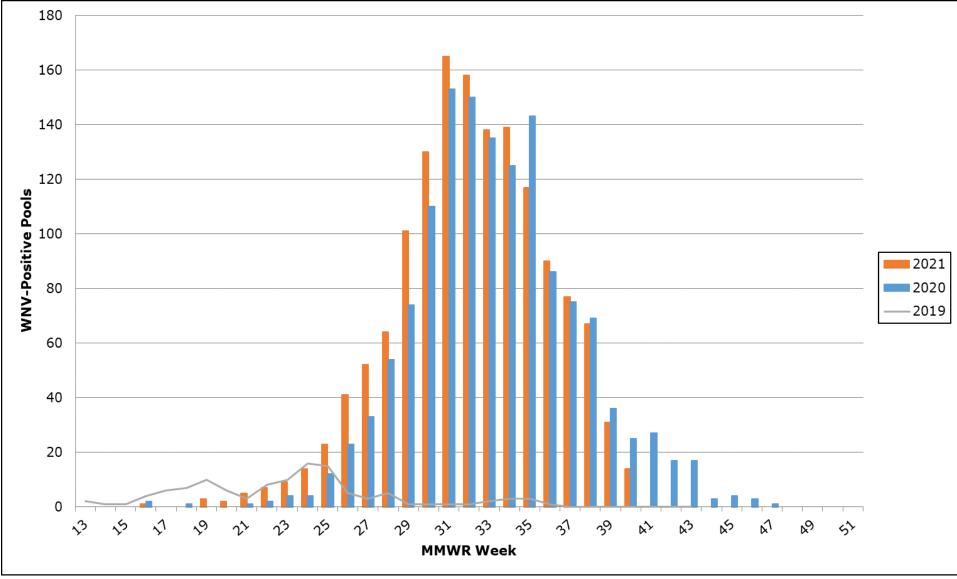


Figure 2. WNV-Positive Mosquito Pools Reported in Texas, by MMWR Week of Collection, 2019-2021, Week 40

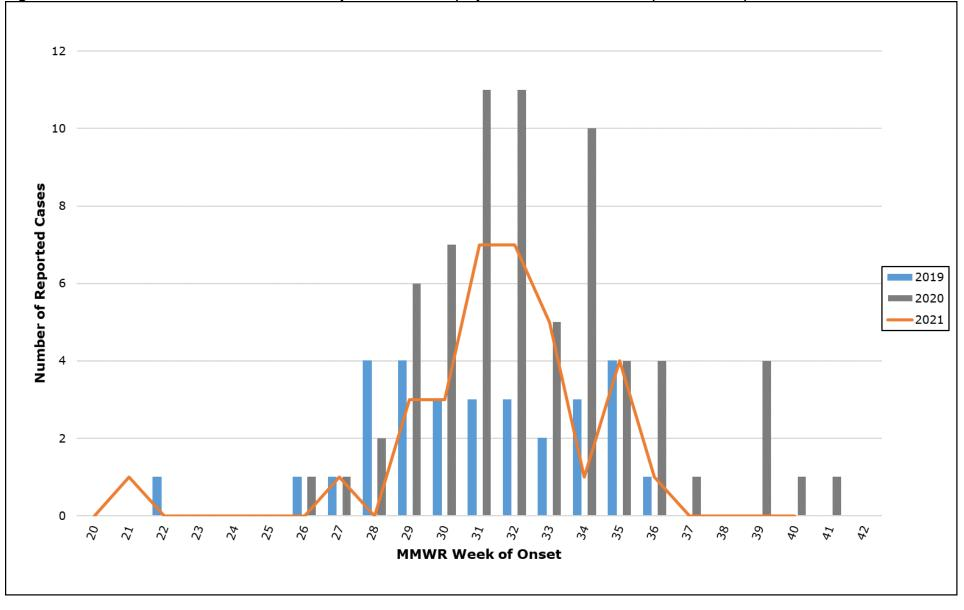


Figure 3. Human Cases of West Nile Virus Reported in Texas, by MMWR Week of Onset, 2019-2021, Week 40