

Texas Department of State Health Services

2022 DSHS Arbovirus Activity Report Week #31 (ending August 6, 2022) Report Date: August 9, 2022

Table 1. 2022 Arbovirus Activity Summary, Texas, Week 31

Arbovirus	Mosquito Pools	Avian	Veterinary	Sentinel Chicken	Human								
					Febrile Illness	Neurologic Illness	Severe Dengue	TOTAL (HUMAN)	Deaths	PVD ²			
California Serogroup ¹								0					
Chikungunya								0					
Dengue					7			7					
Eastern Equine Encephalitis								0					
St. Louis Encephalitis	1							0					
West Nile	135					5		5	1				
Zika								0					
TOTAL REPORTS	136	0	0	0	7	5	0	12	1	0			

¹California Serogroup includes California encephalitis, Jamestown Canyon, Keystone, La Crosse, snowshoe hare, and trivittatus viruses. ²PVD - Presumptive viremic blood donors are people who had no symptoms at the time of donating blood through a blood collection agency, but whose blood tested positive when screened for the presence of West Nile virus or Zika virus. Unless they meet the case reporting criteria, they are not counted as a case for official reporting purposes and are not included in the "Total (HUMAN)" column.

Note: Human mortality from arboviral conditions is aggregated and reported monthly once documentation has been received and verified.

For more detailed information about West Nile virus, including past weekly and annual reports, please visit http://www.dshs.texas.gov/idcu/disease/arboviral/westNile/

For more detailed information about Zika, please visit http://www.texaszika.org/

County	CH	IKV	DE	NV*	ZIKV			
County	М	Н	М	Н	М	Н	PVD	
Dallas				2				
Hays				1				
Tarrant				1				
Travis				2				
Williamson				1				
Total Number of Reports	0	0	0	7	0	0	0	

M - mosquito H- human

CHIKV - Chikungunya Virus

DENV - Dengue Virus

ZIKV - Zika Virus

* All reported cases are imported.

[†]County level data is not reported for conditions with <5 cases reported in a year.

Table 3. 2022 Other Arbovirus Activity by County	†, Week 31
--	------------

Tuble 51 2022 Other Albornus Activity by county																	
County	CAL		EEEV			SLEV			WNV								
	N4				66			66		5.4	А	V	SC	Н			
	М	Н	М	V	SC	Н	М	SC	Н	М				WNF	WNND	PVD‡	TOTAL
Collin										10							0
Dallas										8					1		1
Denton										5							0
El Paso							1			3							0
Harris										30					1		1
Montgomery										70					3		3
Tarrant										8							0
Travis										1							0
Total Number of Reports	0	0	0	0	0	0	1	0	0	135	0	0	0	0	5	0	5

M - mosquito A-avian V-veterinary SC- sentinel chicken H- human WNF - West Nile Fever WNND - West Nile Neuroinvasive Disease

CAL - California Serogroup Viruses

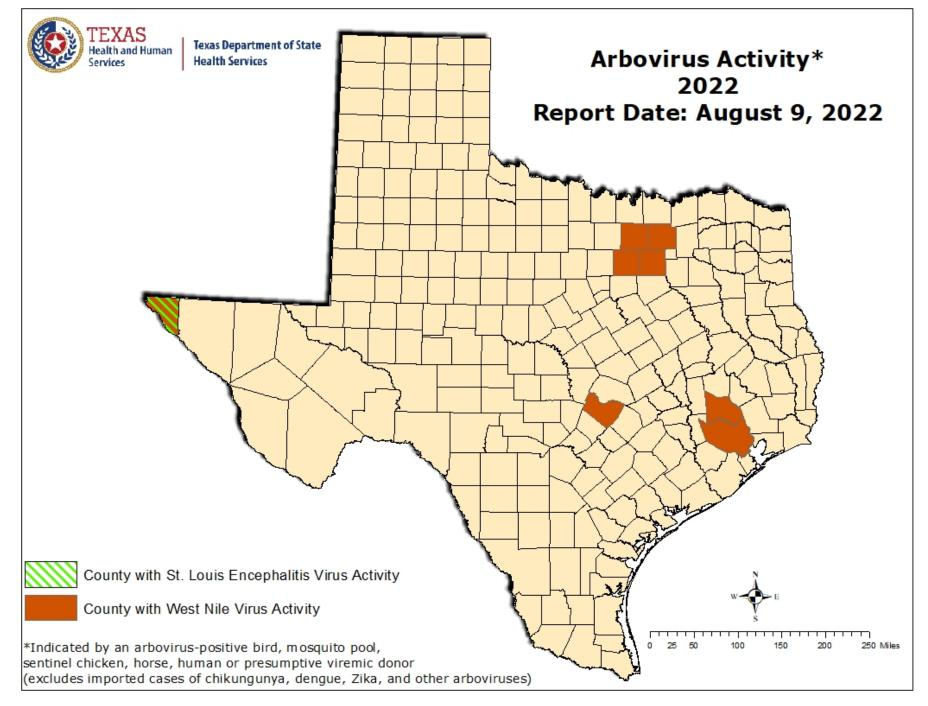
EEEV - Eastern Equine Encephalitis Virus

SLEV - St. Louis Encephalitis Virus

WNV - West Nile Virus

[†]County level data is not reported for conditions with <5 cases reported in a year. [‡]PVDs are not included in the "Total" column.





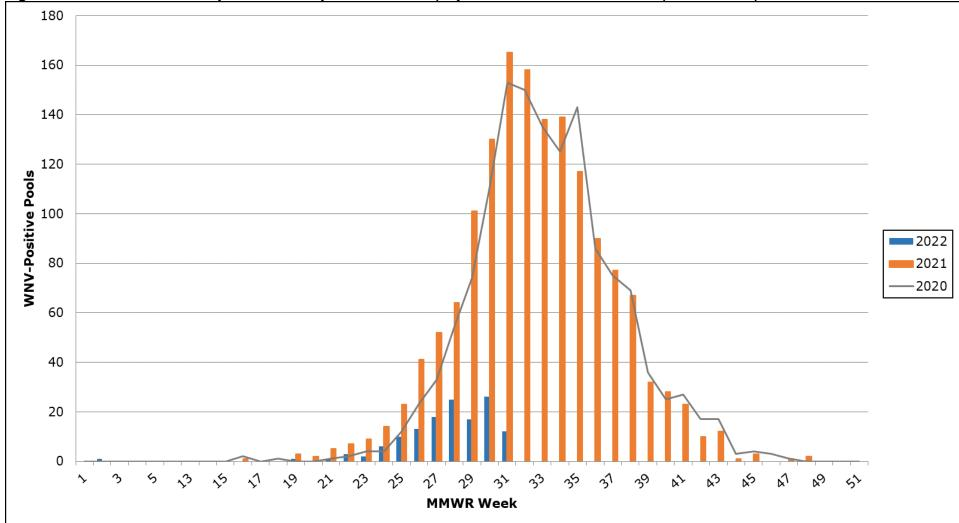


Figure 2. WNV-Positive Mosquito Pools Reported in Texas, by MMWR Week of Collection, 2020-2022, Week 31

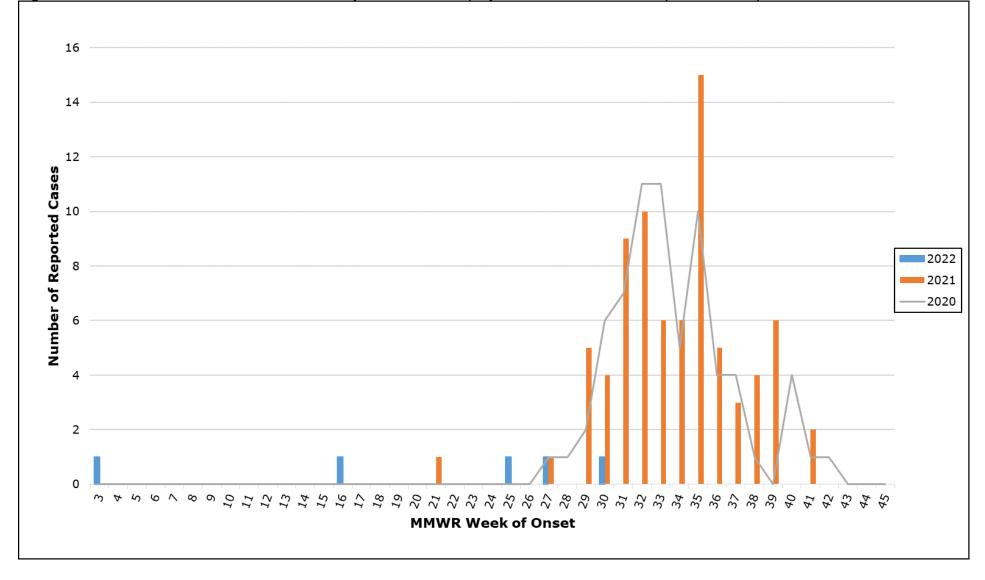


Figure 3. Human Cases of West Nile Virus Reported in Texas, by MMWR Week of Onset, 2020-2021, Week 31