

Texas Department of State Health Services

2022 DSHS Arbovirus Activity Report Week #38 (ending September 24, 2022) Report Date: September 27, 2022

Table 1. 2022 Arbovirus Activity Summary, Texas, Week 38

Arbovirus	Mosquito Pools	Avian	Veterinary	Sentinel Chicken	Human								
					Febrile Illness	Neurologic Illness	Severe Dengue	TOTAL (HUMAN)	Deaths	PVD ²			
California Serogroup ¹								0					
Chikungunya								0					
Dengue					15			15					
Eastern Equine Encephalitis								0					
St. Louis Encephalitis	2							0					
West Nile	297	1			2	14		16	2	4			
Zika								0					
TOTAL REPORTS	299	1	0	0	17	14	0	31	2	4			

¹California Serogroup includes California encephalitis, Jamestown Canyon, Keystone, La Crosse, snowshoe hare, and trivittatus viruses. ²PVD - Presumptive viremic blood donors are people who had no symptoms at the time of donating blood through a blood collection agency, but whose blood tested positive when screened for the presence of West Nile virus or Zika virus. Unless they meet the case reporting criteria, they are not counted as a case for official reporting purposes and are not included in the "Total (HUMAN)" column.

Note: Human mortality from arboviral conditions is aggregated and reported monthly once documentation has been received and verified.

For more detailed information about West Nile virus, including past weekly and annual reports, please visit http://www.dshs.texas.gov/idcu/disease/arboviral/westNile/

For more detailed information about Zika, please visit http://www.texaszika.org/

Table 2. 2022 Aedes-Associated Arbovirus Activity by County⁺, Week 38

County	CH	IKV	DE	NV*	ZIKV				
County	МН		М	Н	М	Н	PVD		
Dallas				6					
Ector				1					
Hays				1					
Montgomery				1					
Tarrant				1					
Travis				4					
Williamson				1					
Total Number of Reports	0	0	0	15	0	0	0		

M - mosquito H- human

CHIKV - Chikungunya Virus

DENV - Dengue Virus

ZIKV - Zika Virus

* All reported cases are imported.

[†]County level data is not reported for conditions with <5 cases reported in a year.

Table 3. 2022 Other Arbovirus Activity by County 1, week 38																	
County	CAL		EEEV				SLEV			WNV							
	NA	н	M	V	SC	Н	м	66		м	А	V	SC	Н			
	М		М				М	SC	Н	М				WNF	WNND	PVD‡	TOTAL
Bexar										6					1		1
Collin										17							0
Dallas										23					1		1
Denton										10							0
El Paso							2			6					4		4
Harris										45	1				1	1	1
Johnson										2							0
Kleberg										1							
Lubbock										3							0
Montgomery										168				1	7	3	8
Tarrant										13				1			1
Travis										2							
Wichita										1							0
Total Number of Reports	0	0	0	0	0	0	2	0	0	297	1	0	0	2	14	4	16

Table 3 2022 Other Arbovirus Activity by County⁺ Week 38

M - mosquito A-avian V-veterinary SC- sentinel chicken H- human WNF - West Nile Fever WNND - West Nile Neuroinvasive Disease

CAL - California Serogroup Viruses

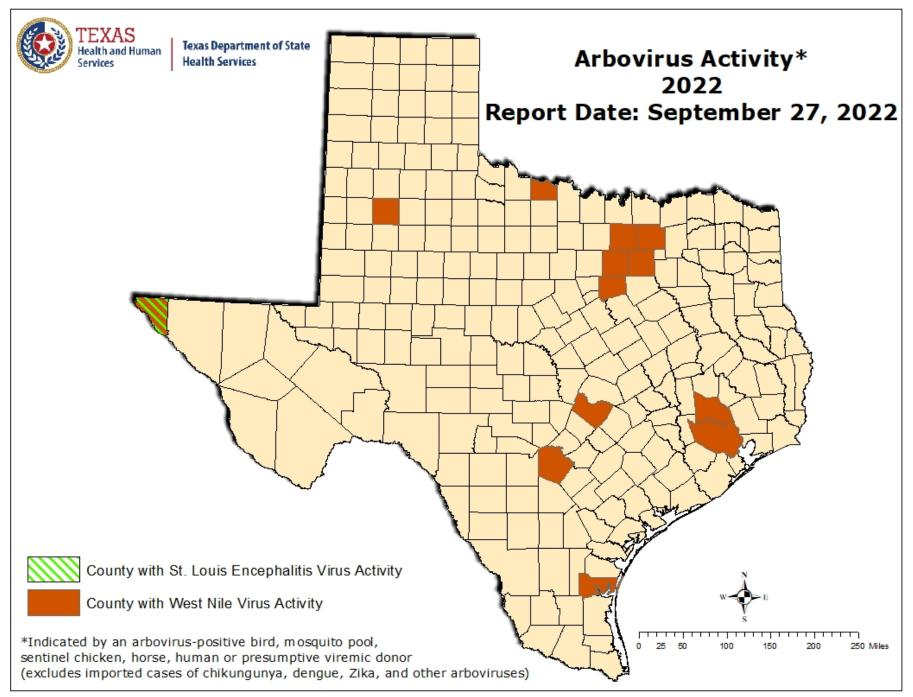
EEEV - Eastern Equine Encephalitis Virus

SLEV - St. Louis Encephalitis Virus

WNV - West Nile Virus

[†]County level data is not reported for conditions with <5 cases reported in a year. [‡]PVDs are not included in the "Total" column.





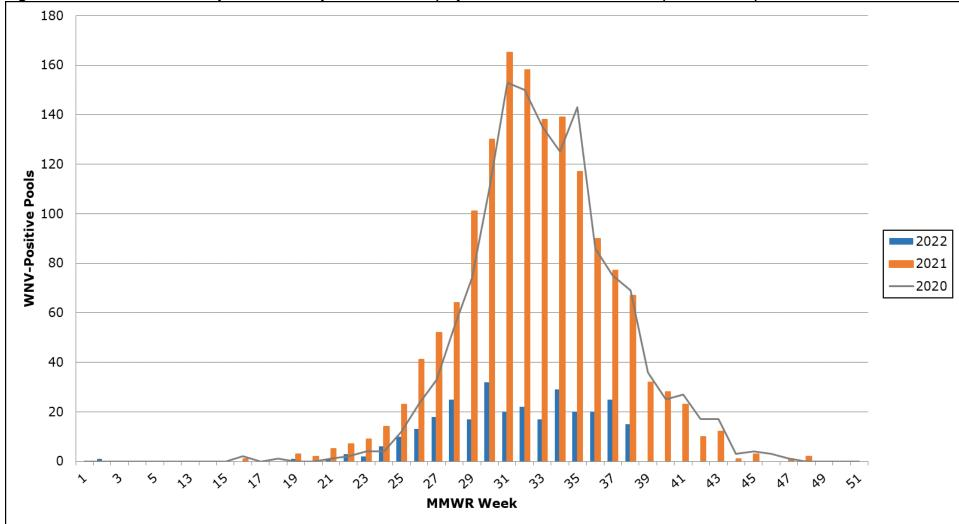


Figure 2. WNV-Positive Mosquito Pools Reported in Texas, by MMWR Week of Collection, 2020-2022, Week 38

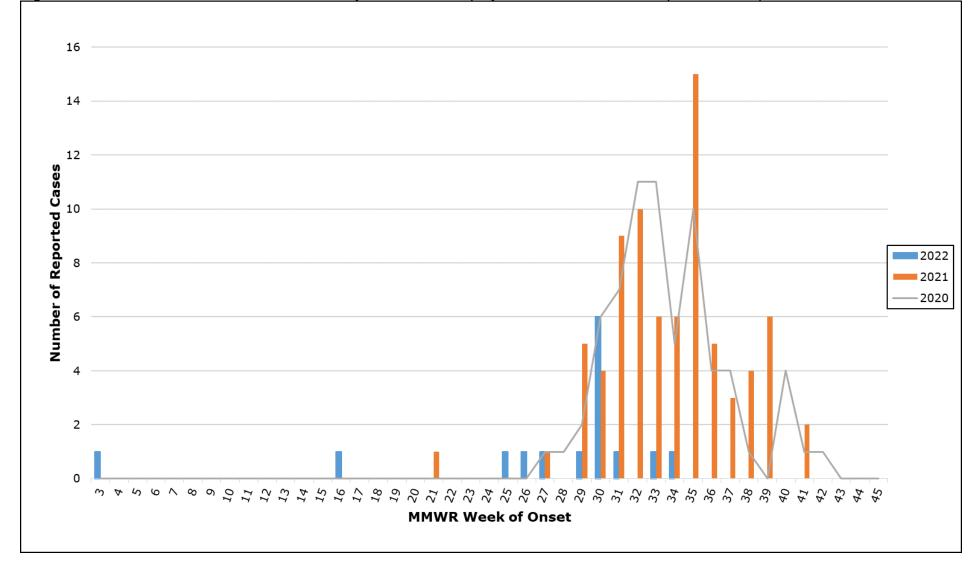


Figure 3. Human Cases of West Nile Virus Reported in Texas, by MMWR Week of Onset, 2020-2022, Week 38