

Texas Department of State Health Services

2022 DSHS Arbovirus Activity Report Week #46 (ending November 19, 2022) Report Date: November 22, 2022

Table 1. 2022 Arbovirus Activity Summary, Texas, Week 46

Arbovirus	Mosquito Pools	Avian	Veterinary	Sentinel Chicken	Human								
					Febrile Illness	Neurologic Illness	Severe Dengue	TOTAL (HUMAN)	Deaths	PVD ²			
California Serogroup ¹								0					
Chikungunya								0					
Dengue					28			28					
Eastern Equine Encephalitis			1					0					
St. Louis Encephalitis	2							0					
West Nile	405	1	8		3	25		28	4	11			
Zika								0					
TOTAL REPORTS	407	1	9	0	31	25	0	56	4	11			

¹California Serogroup includes California encephalitis, Jamestown Canyon, Keystone, La Crosse, snowshoe hare, and trivittatus viruses. ²PVD - Presumptive viremic blood donors are people who had no symptoms at the time of donating blood through a blood collection agency, but whose blood tested positive when screened for the presence of West Nile virus or Zika virus. Unless they meet the case reporting criteria, they are not counted as a case for official reporting purposes and are not included in the "Total (HUMAN)" column.

Note: Human mortality from arboviral conditions is aggregated and reported monthly once documentation has been received and verified.

For more detailed information about West Nile virus, including past weekly and annual reports, please visit http://www.dshs.texas.gov/idcu/disease/arboviral/westNile/

For more detailed information about Zika, please visit http://www.texaszika.org/

County	CH	IKV	DE	NV*	ZIKV				
County	М	Н	н м н		M H		PVD		
Cameron				1			-		
Collin				3					
Dallas				7					
Ector				1					
Harris				1					
Hays				1					
Montgomery				1					
Tarrant				4					
Travis				6					
Williamson				3					
Total Number of Reports	0	0	0	28	0	0	0		

Table 2. 2022 Aedes-Associated Arbovirus Activity by County⁺, Week 46

M - mosquito H- human

CHIKV - Chikungunya Virus

DENV - Dengue Virus

ZIKV - Zika Virus

* All reported cases are imported.

[†]County level data is not reported for conditions with <5 cases reported in a year.

	CAL EEEV					SLEV			WNV								
County	М		м	V	66		м	SC		М	•	V	66	Н			
	М	Н	М	V	SC	Н	М	SC	Н		A	V	SC	WNF	WNND	PVD‡	TOTAL
Bexar										13					1		1
Brazoria										1							0
Brown										0						1	0
Collin										19							0
Cooke										0		1					0
Dallas										51					3		3
Denton										19						1	0
El Paso							2			7				1	8		9
Ellis										2		1					0
Erath										0		1					0
Grayson										0		1					0
Grimes				1						0							0
Hardeman										0		1					0
Harris										48	1				2	1	2
Hill										0						1	0
Hood										0		1					0
Hunt										0		1					0
Johnson										5							0
Kleberg										1							0
Lubbock										5							0
Montgomery										189				1	10	6	11
Parker										0						1	0
Randall										0		1					0
San Patricio										1							0
Tarrant										32				1			1
Travis										6							0
Wharton										0					1		1
Wichita										2							0
Williamson										4							0
Total Number of Reports	0	0	0	1	0	0	2	0	0	405	1	8	0	3	25	11	28

Table 3. 2022 Other Arbovirus Activity by County[†], Week 46

M - mosquito A-avian V-veterinary SC- sentinel chicken H- human WNF - West Nile Fever WNND - West Nile Neuroinvasive Disease

CAL - California Serogroup Viruses

EEEV - Eastern Equine Encephalitis Virus

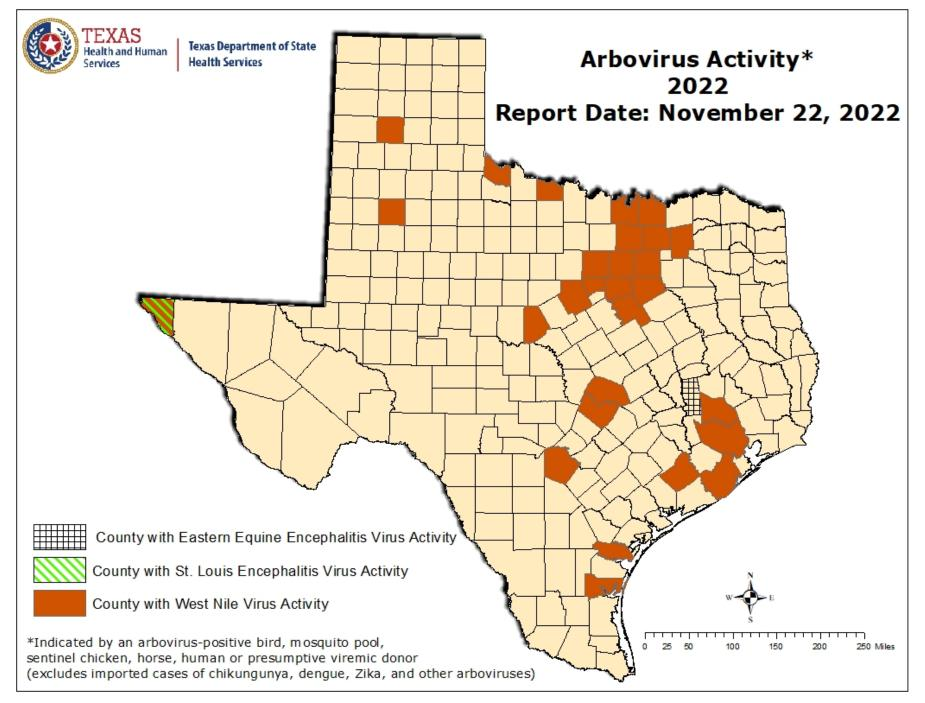
SLEV - St. Louis Encephalitis Virus

WNV - West Nile Virus

[†]County level data is not reported for conditions with <5 cases reported in a year.

‡PVDs are not included in the "Total" column.





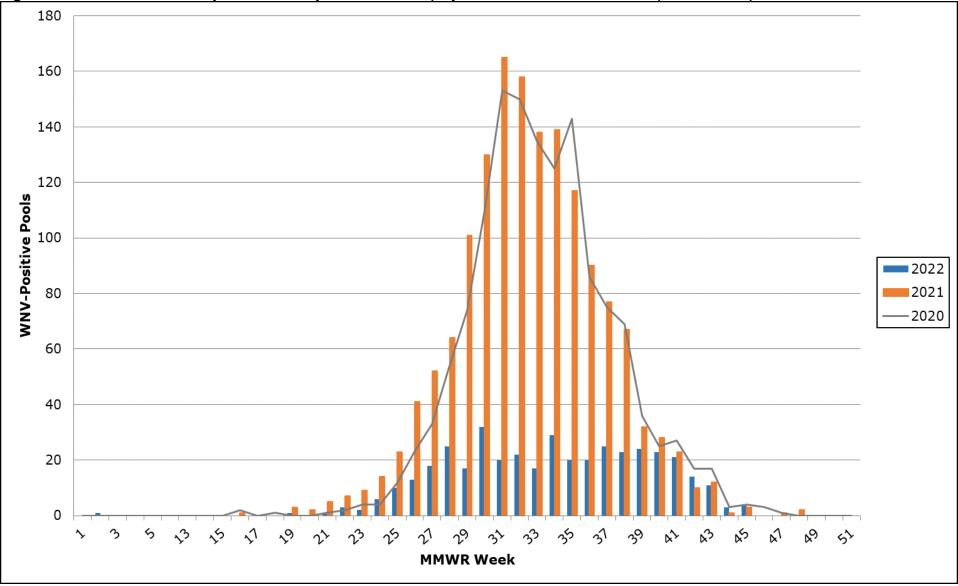


Figure 2. WNV-Positive Mosquito Pools Reported in Texas, by MMWR Week of Collection, 2020-2022, Week 46

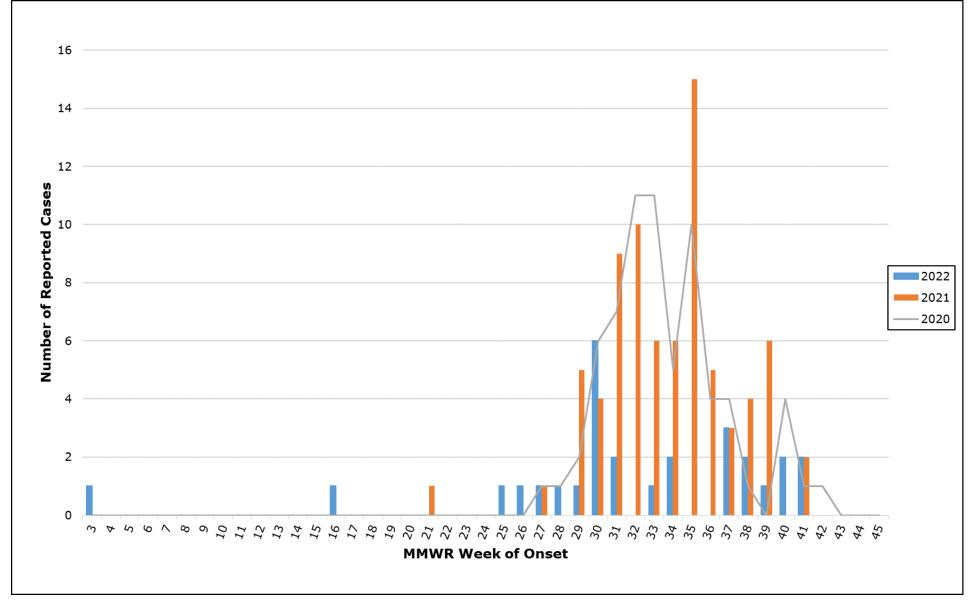


Figure 3. Human Cases of West Nile Virus Reported in Texas, by MMWR Week of Onset, 2020-2022, Week 46