

# **THMP Update**

#### **Texas HIV Medication Program**

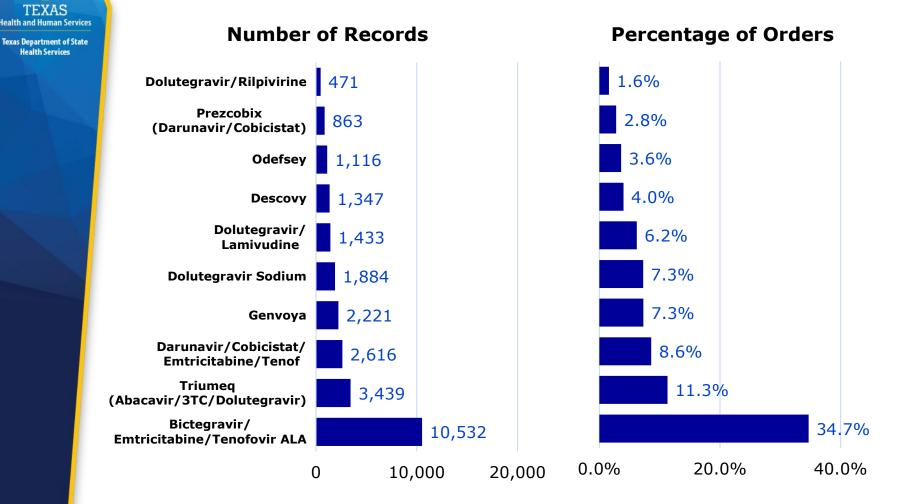


### Data Update on Demographics and Actuarial Projections



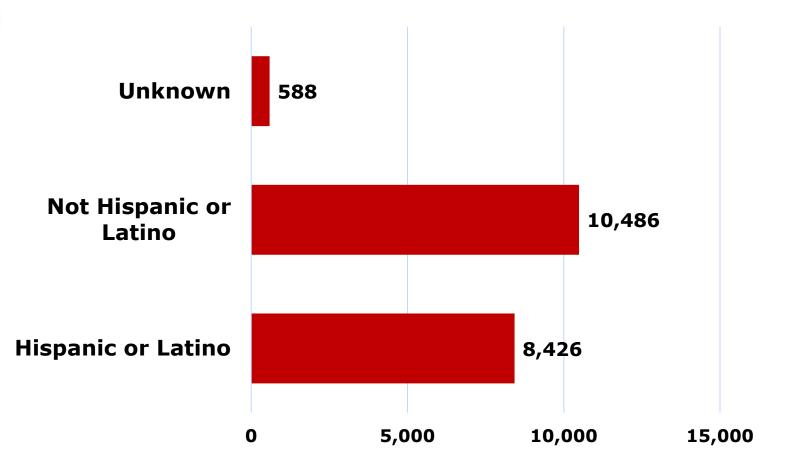
**Health Services** 

#### THMP Medications Ordered for Q4 2021 Total = 30,306**Top 10 Medications**



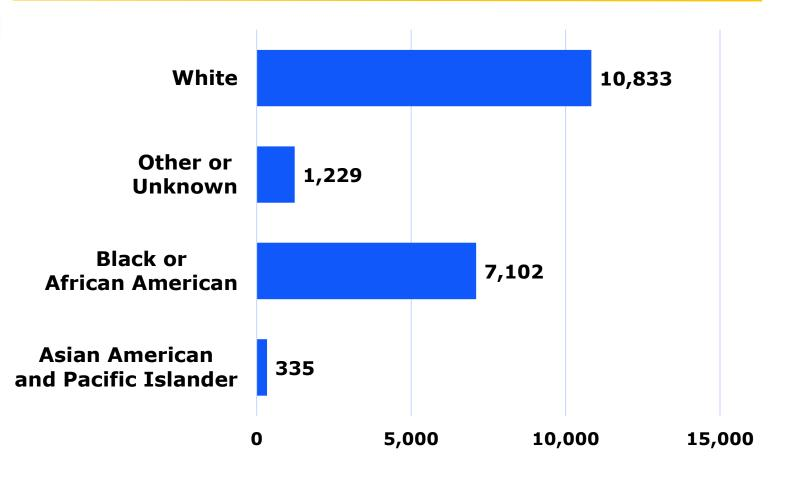


### THMP Demographic Data Participants by Ethnicity



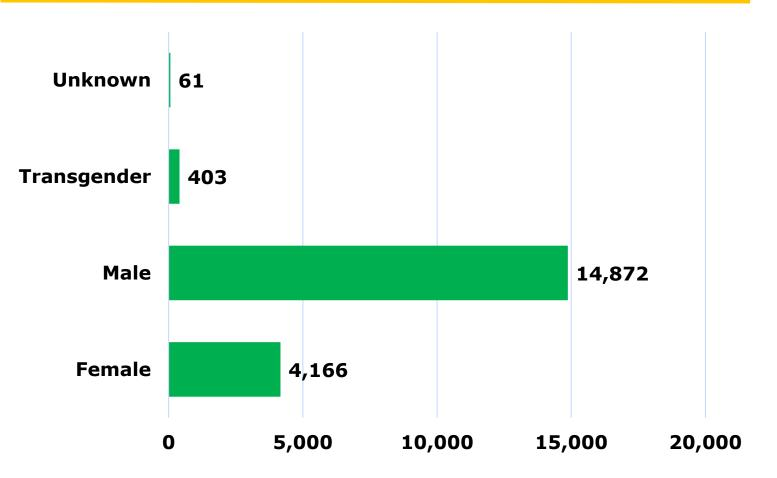


### THMP Demographic Data Participants by Race





### THMP Demographic Data Participants by Gender

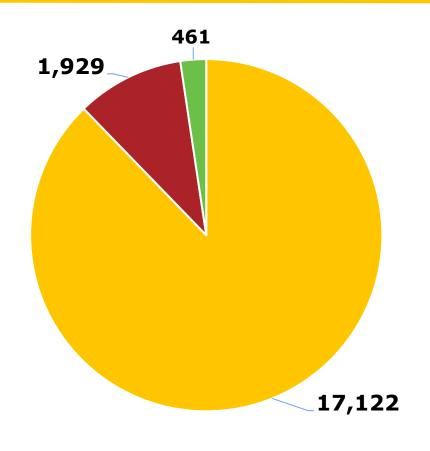




Health and Human Services

Texas Department of State Health Services

#### THMP Assistance by Category



■ ADAP ■ SPAP ■ TIAP



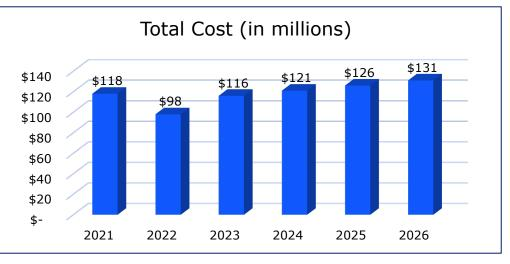
#### Health and Human Services

Texas Department of State Health Services

## **ADAP Projections**



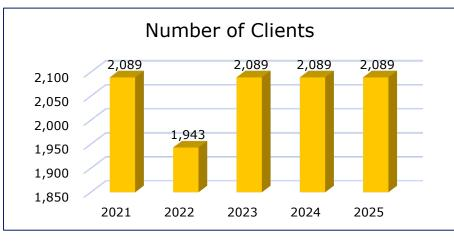
We anticipate growth within the ADAP program being driven by the number of clients, but we are seeing a visible dip currently in 2022.



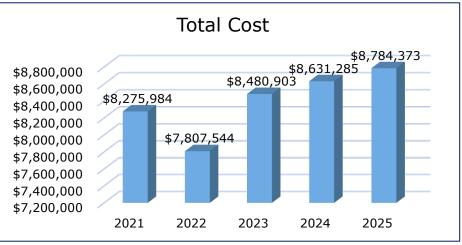


#### Health and Human Services Texas Department of State Health Services

## **SPAP** Projections



We anticipate the SPAP enrollment to remain stable but costs to increase.





#### Health and Human Services Texas Department of State Health Services

## **TIAP Projections**



We anticipate growth within the TIAP program being driven by the number of clients, but we are seeing a visible dip currently in 2022.





## Take Charge Texas (TCT)



## **TCT Update**

- TCT was launched on December 18, 2021
  - $\ensuremath{\circ}$  Eligibility Determination
  - o Creating a Care Plan
  - Medication Ordering
  - Interagency Referrals
- TCT enhanced version will be deployed on February 12, 2022
  - Disease Management Report
  - Client Eligibility Status Report
  - $_{\odot}$  Reminder Report for Clients



## **TCT Update**

- Training information
  - 20 unique training modules developed and distributed to agency workers
  - Client Portal training videos is in the process of being developed
  - TCT user guide is in the process of being developed
- Help desk and support information
  - For TCT technical assistance, please email the TCT Help Desk: at <u>hiv.tcthelpdesk@dshs.texas.gov</u>

### **TCT User Stats**



# AGENCY PORTAL 520

**UNIQUE USERS** 

Total Logins into Agency Portal – 11,659

# TOTAL CLIENTS – CLIENT PORTAL 171\*

\*Clients logged into Client Portal.



4,328 Applications submitted in Agency Portal

**84** Applications submitted in Client Portal

#### TOTAL ORDERS SUBMITTED in TCT

361\*

\* Processed/Sent to Warehouse.



## **MAC** Appointments



#### TEXAS Health and Human Services

Texas Department of State Health Services

#### 2022 MAC Members

Frank Rosas - Acting Chair
Namar D. Miartachin MDU
Nancy P. Miertschin, MPH
Margaret Adjei PharmD. RPh.
Dr. Ogechika Alozie
Dr. Gloria Heresi
Lionel Hillard
Dr. Susana Lazarte
Dr. Yolanda Rodriguez-Escobar
Helen Turner
Dora A. Martinez, MD, FAAFP, AAHIVS
Steven Vargas