


**Texas Department of State Health Services** 

# COVID-19 Update



June 29, 2021
John W. Hellerstedt, MD, Commissioner
Texas Department of State Health Services





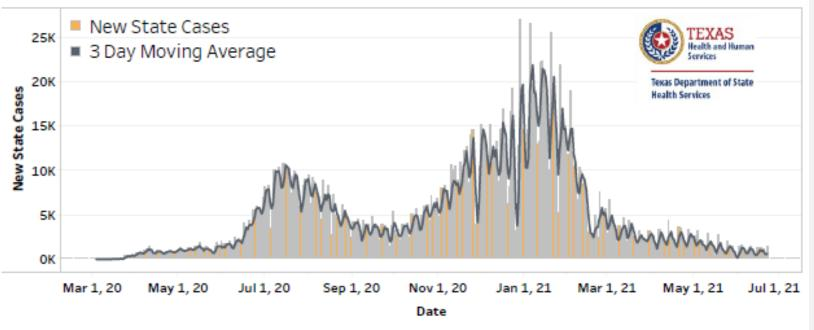
## **COVID-19 Epidemiological Trends**

## **Texas COVID-19 Data Tools**

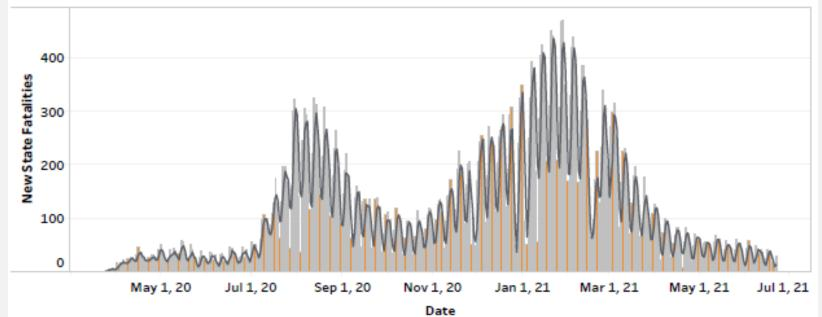
- COVID-19 Texas Case Counts
  - County level data
  - Filters for probable cases, estimated active, and estimated recovered cases
  - ArcGIS Dashboards
- Texas Vaccine Data Dashboard
  - Displays vaccine administered, people vaccinated and doses shipped
  - Workbook: COVID-19 Vaccine in Texas (Dashboard)
- COVID-19 Variants Tracker
  - https://dshs.texas.gov/news/updates.shtm#coronavirus



#### New Texas Cases by Day



#### New Texas Fatalities by Day





Texas Department of State Health Services

Hospitalizations Over Time

Total Texas Proportion of Lab-Confirmed COVID-19 Occupancy of General and ICU Beds out of Total Hospital Beds as of:

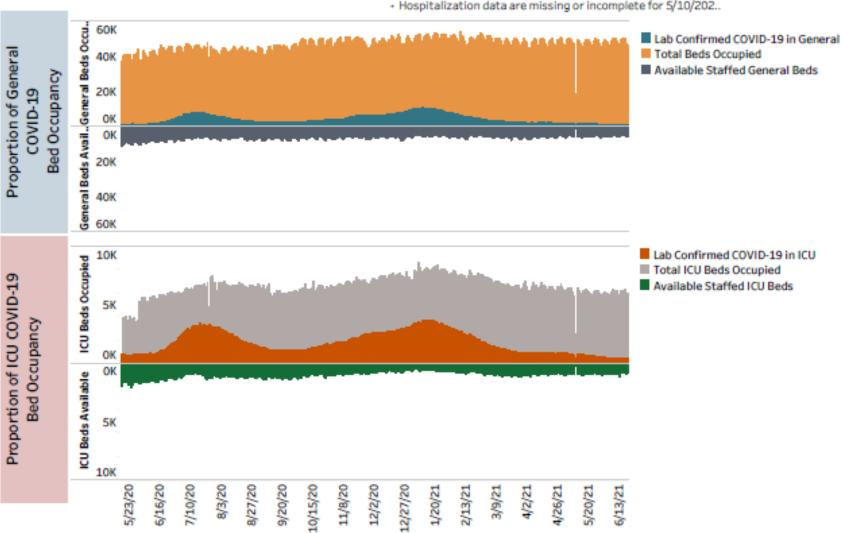
	TEXAS Health and Human Services
--	---------------------------------------

Texas Department of State **Health Services** 

Monday, June 21, 2021 Totals
Lab Confirmed COVID-19 in General
Lab Confirmed COVID-19 in ICU
Total Lab Confirmed COVID-19 Gen + ICU

999.0 The most recent hospital data is reported for the day prior. After 7/23/2020, DSHS reported incomplete hospitalization 483.0 numbers due to a transition in reporting to comply with new 1,482.0 federal requirements.

Hospitalization data are missing or incomplete for 5/10/202..





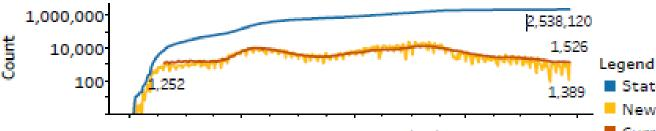
**Texas Department of State Health Services** 

### **Texas COVID-19 Trends: A Full Picture**

#### Total Texas Covid-19 Confirmed Cases, Confirmed New Cases, and Current Confirmed Hospitalizations



Texas Department of State **Health Services** 



State Cases

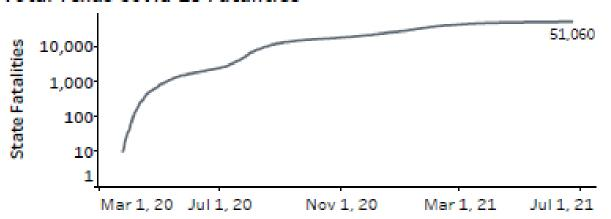
New State Confirmed Cases

Currently Hospitalized

These preliminary data are current as of 1:00pm on 6/22/2021. Notes:

- After 7/23/2020, DSHS reported incomplete hospitalization numbers due to a transition in reporting to comply with new federal requirements. As of 8/19/2020, 91% of hospitals were reporting.
- During the week of Feb. 14-Feb. 21, 2021, case and fatality reporting was significantly impacted across the majority of Texas counties due to weather-related issues.
- Hospitalization data are missing or incomplete for 5/10/2021 and 5/11/2021

#### Total Texas Covid-19 Fatalities



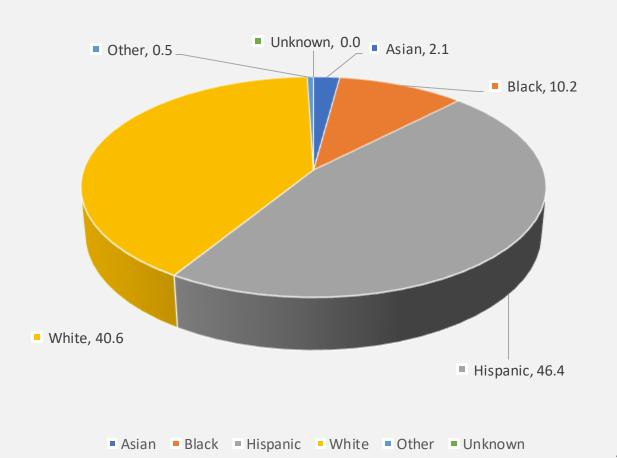
Note: As of July 27, 2020, DSHS is reporting COVID-19 fatality data based on death certificates. The metric used in these charts reports total newly reported fatalities (as opposed to the date of death).



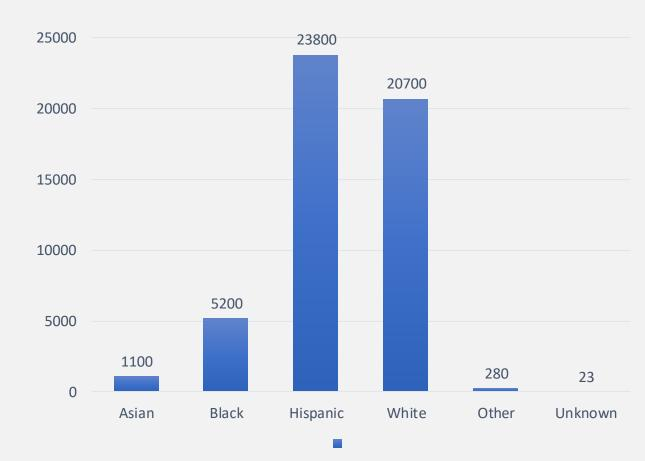
**Texas Department of State Health Services** 

## **COVID-19 Fatalities by Race/Ethnicity**

#### **Fatalities by Race/Ethnicity as Percentage**

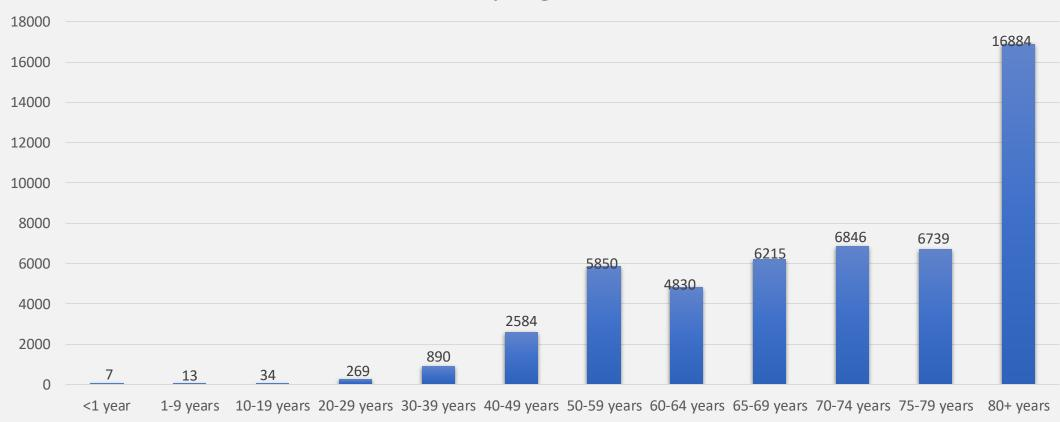


#### **Fatalities by Race/Ethnicity (N=51,163)**



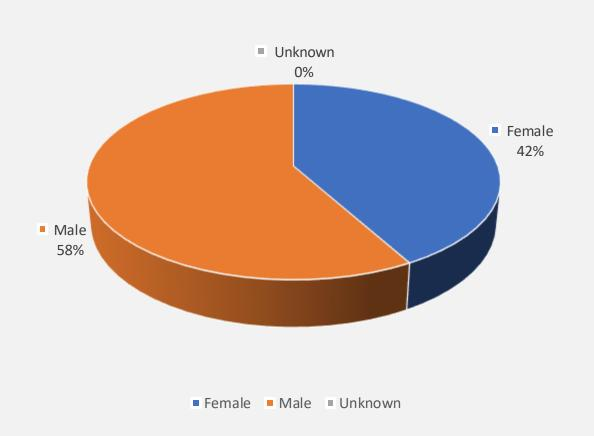
## **COVID-19 Fatalities by Age**

#### Fatalities by Age (N=51,163)

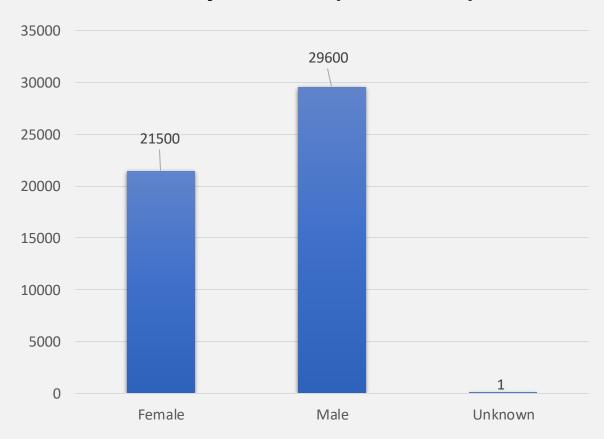


## **COVID-19 Fatalities by Gender**


#### **Fatalities by Gender as a Percentage**



#### Fatalities by Gender (N=51,163)







## Variants

# **Emerging and Acute Infectious Disease Unit (EAIDU)**



#### • The EAIDU:

- Investigates sequencing data and builds COVID-19 sequencing surge capacity
- Establishes reporting procurers for collecting breakthrough and reinfection cases, cases with severe outcomes, and molecular test target failures
- Preforms broader genomic variant surveillance and ensuring representation through actively recruiting samples from underrepresented counties in Texas
- Coronavirus Team runs 12 daily and weekly reports to support DSHS decision making and resource allocation, and that feed public-facing dashboards

#### Has identified:

- 755 reinfection cases (as of 6/14/21)
- 1,306 vaccine breakthrough cases (as of 6/23/21)
- 97 MIS-C cases in Texas (from 4/20 12/20)



Texas Department of State Health Services



## **Variants**

- DSHS and partners investigate more than 4,003 genetic variants of concern
  - Alpha variant predominate in Texas and U.S.
  - 25 cases of Delta variant in Texas
- COVID-19 Variants Tracker
  - https://dshs.texas.gov/news/upda tes.shtm#coronavirus

<u>TSA</u>	B.1.1.7 ALPHA (UK)	B.1.351 BETA (South Africa)	B.1.617.2 DELTA (India)	B.1.427 EPSILON (California)	B.1.429 EPSILON (California)	P.1 GAMMA (Brazil)	Total
A	2	0	0	0	1	0	3
В	7	1	2	0	2	0	12
D	4	0	0	0	0	0	4
Е	419	10	6	5	16	14	470
F	2	0	0	0	0	0	2
G	10	0	0	0	1	0	11
н	11	0	0	0	0	0	11
1	53	0	0	8	10	1	72
J	15	0	0	0	2	0	17
К	1	0	0	0	0	0	1
L	95	0	0	2	0	0	97
М	33	0	0	0	4	0	37
N	56	0	0	1	1	1	59
0	209	1	0	2	7	3	222
Р	158	1	1	0	3	6	169
Q	936	3	7	7	9	29	991
R	378	1	7	0	4	14	404
S	4	0	0	0	0	0	4
Т	2	0	0	0	0	0	2
U	47	0	0	0	1	0	48
V	43	0	0	0	2	10	55
Pending patient info from lab	1,120	3	2	15	122	50	1,312
Grand Total	3,605	20	25	40	185	128	4,003



## **DSHS** Response Activities

## **DSHS** Roles during the Pandemic

- Coordinate state and local public health efforts.
- Deploy medical staffing to hospitals, nursing facilities, and other healthcare entities.
- Source and allocate therapeutics, medical supplies, and personal protective equipment.
- Maintain public awareness and knowledge through multi-media platforms.
- Provide guidance for individuals, businesses, and elected leaders.
- Manage lab testing and capacity.
- Collect, analyze, and report data.
- Develop the infrastructure for equitable COVID-19 vaccine distribution.



## **DSHS Activities Update**

- Health System Support:
  - DSHS demobilized 13,737 medical surge staff due to lower COVID-19 hospitalizations
  - SMOC is currently demobilizing durable medical equipment (DME)
    - Ventilators, Bi-PAPs, oxygen concentrators, etc.
    - 63% of state DME is still deployed
- Getting vaccines to vulnerable Texans:
  - DSHS is providing 25 nursing homes and 205 assisted living facilities with vaccines
  - 539 homebound Texans and their families have been vaccinated
- 655 courses of therapeutics have been delivered statewide
- DSHS COVID-19 Hotline:
  - 49,841 Calls received
  - 44,145 Emails received





## **Texas Health Trace**

- 1,334 State and local contact tracers
- 60 Local and 8 regional health entities voluntarily participating in Texas Health Trace
- 65 Local Health Authorities have expressed interest in access to Texas Health Trace
  - 24 performing Case Investigation/Contact Tracing
  - 33 access for local level reports only
  - 8 in communication to determine access needs

Over 818,000 Texans contacted for case investigation and contact tracing



~470,000 exposed contacts notified

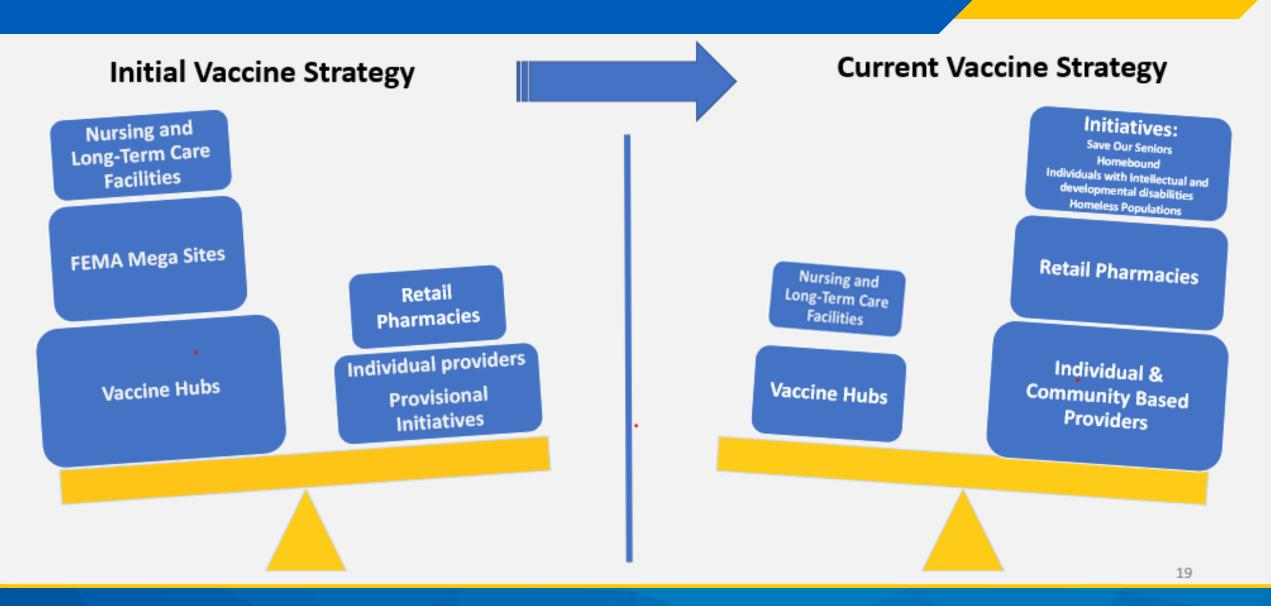
Over 30,000 notified exposed contacts converted to cases



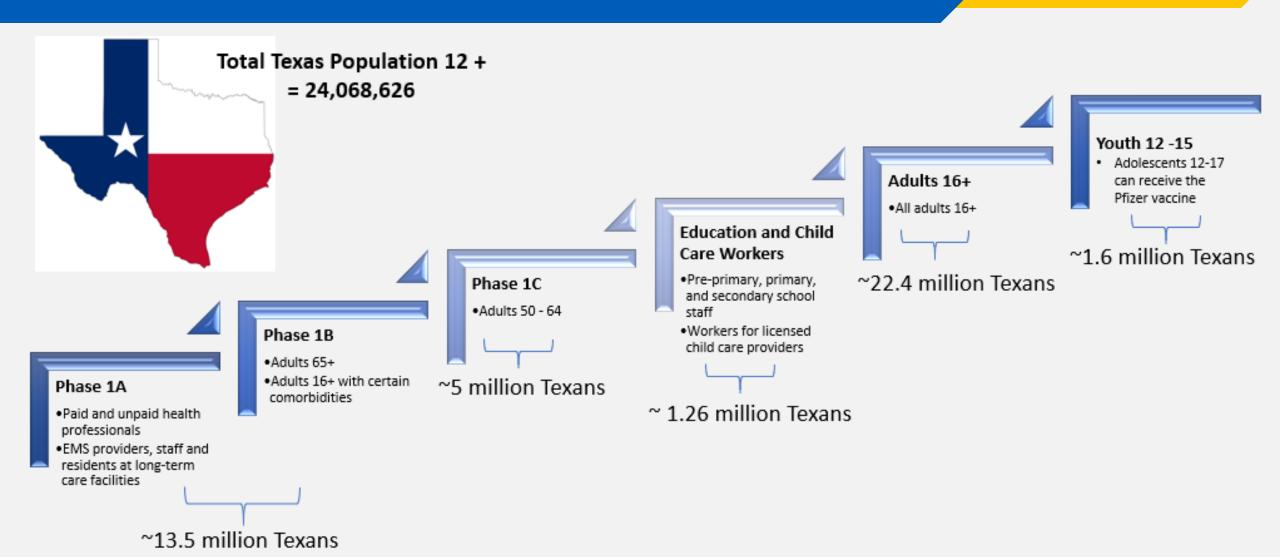
# COVID-19 Vaccines: Distribution Strategies



#### **Vaccine Allocation and Distribution Strategies**



## Phased Approach to Vaccine Eligibility





## DSHS COVID-19 Messaging

Follow TexasDSHS on:

<u>Twitter</u>, <u>Facebook</u>, <u>YouTube</u> and <u>Instagram</u> or visit www.dshs.texas.gov

dshs.texas.gov/covidvaccine

# **Texans' Reasons to Get Vaccinated Differs**

Differences in #1 reasons among sub-segments

#### **SAFETY**

Gender: Men #1 is if my doctor says so.

Race/Ethnicity: Non-Hispanics #1 is if my doctor says so

Age: Age 65+ #1 is if my doctor says so

Geography: Rural #1 is if my doctor says so and you can

never know if a vaccine is safe

Suburban #1 is seeing scientific data that says so

Very vaccine hesitant: #1 is if my doctor says so, also you

can never know if vaccine is safe

NOT planning to get COVID-19 vaccine: Over half said you can never know if vaccine is safe

#### **EFFICACY**

Gender: Men #1 is if other people got the vaccine and didn't get COVID-19

Race/Ethnicity: Hispanic #1 is if other people got the vaccine and didn't get COVID-19
Black #1 is if CDC says so

Age: Age 18-34 if other people got the vaccine and didn't get COVID-19

Age 35-64 #1 is *if CDC says so* 

Age 65+ #1 is if my doctor says so

Geography: Rural #1 is if my doctor says so and you can never know if a vaccine is safe
Suburban #1 is seeing scientific data that says so

Very vaccine hesitant: #1 is if I see healthcare professionals getting vaccine and you can never know if a vaccine works

NOT planning to get COVID-19 vaccine: #1 is *if other* people got the vaccine and didn't get COVID-19 and you can never know if a vaccine works

## Research-Based Vaccine Messages


- The vaccine is key to helping our lives get back to normal.
- The vaccine protects you and those around you.
- The vaccines were tested in clinical trials with diverse races and ethnicities.
- The vaccines do not contain the COVID-19 virus.
   You can't get COVID-19 from the vaccine.
- The vaccine is working and helping to keep people out of the hospital or getting seriously ill.
- Clinical trials indicate that the Pfizer, Moderna, and the Johnson & Johnson vaccines are extremely effective at preventing serious disease, hospitalization and death due to COVID-19.
- CDC and DSHS are encouraging all eligible adults and youth to get the vaccine.



## **Communications Efforts**



TV, Radio, Social Media





Rural LED Trucks



Pop-Up Large Video Wall

## Getting the Vaccine





#### Get back together. Get vaccinated.

#### **COVID-19 vaccines**



are tested in clinical trials with diverse races and ethnicities.



don't contain the live virus and can't give you COVID-19.



protect you from hospitalization and death.



are endorsed by doctors, the CDC and the Texas Department of State Health Services.



Continue to wear a mask, social distance, wash hands and avoid large gatherings.



Visit covidvaccine.texas.gov or call 1-833-832-7067 to find a vaccine.

Point your phone camer here to learn more.

Every Dose Matters.
#HealthyTexas



Sexus Reportment of SI Health Services



## Public Health in Action: Getting Vaccines to all Communities in Texas

- 92 vaccination teams statewide that are available to vaccinate 1-10,000 Texans per event
- 2,147 DSHS-sponsored vaccination events
- DSHS has been agile in providing vaccinations in non-traditional settings, where Texans are.
- DSHS focused on making vaccines accessible to special populations:
  - Individuals with Intellectual or Developmental Disabilities (IDD), Individuals with Behavioral/Mental Health challenges, Individuals with Physical Disabilities
  - Homebound and/or disabled populations

The second Pfizer dose for those who attended the clinic will be scheduled for three weeks after the date of their first shot. The Texas Department of State Health Services will be hosting another vaccine clinic at Tennison Methodist Church for anyone 12 years and older on May 27th and 28th. It'll run from 2-7pm and walk-ins are welcome.





Onelia Oreliana talks to Texas Department of State Health Services specialist and translator Maria Palacio before she receives her first COVID-19 vaccine dose at Tennison Memorial United Methodist Church in Mount Pleasant on May 7, 2021. A more personalized push to promote vaccinations is proving effective in northeast Texas. Selby Tauber for The Texas Tribune

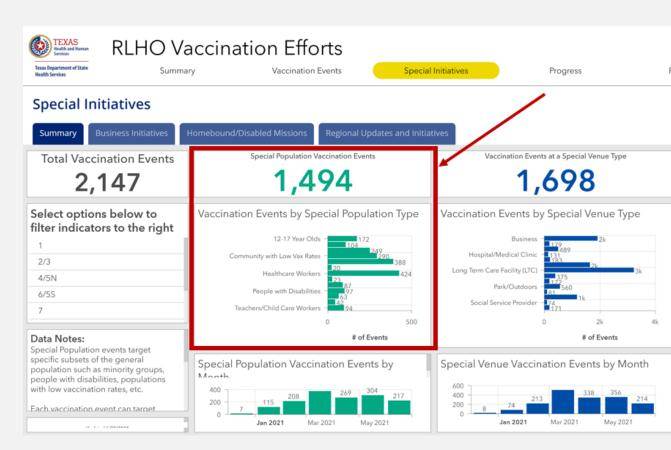
# Vaccines in Community Settings

- 5 county jails and 1 private detention center
- 6 ISDs across the state partnered with DSHS to host district wide vaccine clinics for students and parents, and more are scheduled for the coming weeks.
- DSHS has focused on getting vaccines in rural communities:
  - 3 Love's Truck Stops 328 vaccine doses administered
  - RV Parks
  - Liberty County flea market 278 vaccines doses administered



## **Vaccines for Special Populations**

- ~12,000 vaccine doses administered to special populations statewide
- 58 vaccination events for homes serving IDD patients
- Vaccination events for Special Olympics Texas
- Vaccination events for Texas
   School for the Blind and Texas
   School for the Deaf
- 442 completed "missions" to vaccinate homebound Texans and their households



## **Accessing Vaccines by Phone**




- State Mobile Vaccination Teams
  - Call 844-90-TEXAS (844-908-3927)
    - Option #3: Organizations and businesses that want to vaccinate at least 5 or more individuals
    - Option #1: Homebound Texans
- To schedule an appointment
  - 2-1-1 Option #6
  - 833-832-7067
- To find an address of a nearby vaccination center, text:
  - "GETVAX" to 438829
  - "VACUNA" to 822862



Texas Department of State Health Services

## **Accessing Vaccines Online**



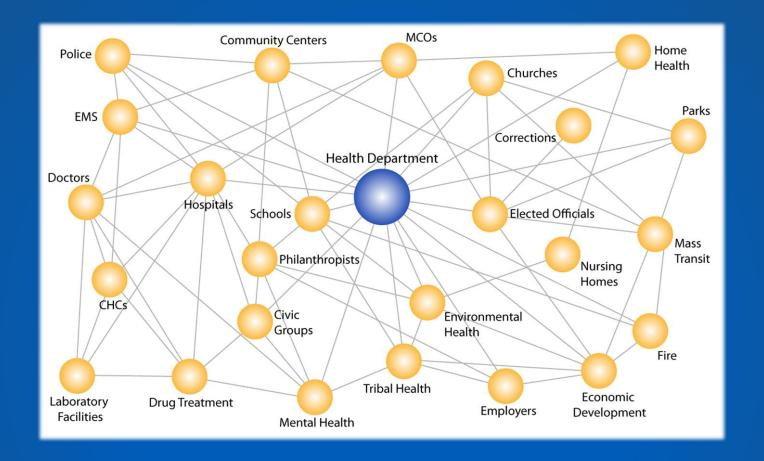
**GetTheVaccine.dshs.Texas.gov** 

Texas COVID-19 Vaccine
Availability Map

VaccineFinder - Find COVID-19
vaccine locations near you



Texas Department of State Health Services



## **Collaboration and Partnerships**



## **DSHS Engaging Partners**

- Weekly Legislative Calls
  - Audience: State and Federal Elected Officials
- Bi-weekly Statewide Calls
  - Local and regional health professionals
  - Local elected leaders
- Weekly Vaccine Provider Webinars
  - Provide technical support to registered vaccine providers statewide
- State Agencies
- Texas Medical Association
- Texas Hospital Association





Texas Department of State Health Services

## DSHS Engaging Cross Functional Partnerships: What Businesses Can Do

- DSHS partnered with the Texas
   Association of Businesses to reach out to Chambers of Commerce to sponsor vaccine clinics
- 193 businesses have requested vaccine clinic support
  - 178 business vaccination clinics completed
  - 15,913 vaccine doses administered

#### **Resources for Businesses:**

**Opening Texas Resources:** 

https://dshs.texas.gov/coronavirus/opentexas.aspx#protocols Communications Tools for Businesses to print or share online https://dshs.texas.gov/coronavirus/business.aspx

## Help Texans Get Their COVID-19 Vaccine

#### Host a Vaccine Clinic

The Texas Department of State Health Services is asking Texas Chambers of Commerce to host vaccination clinics for your members and employees.

DSHS is providing at no cost to Chambers and your members:

- · two-dose vaccines, either Pfizer or Moderna
- · an easy way for employees to sign up
- · staffing for your clinic, if needed



#### **Getting Started**



#### Step 1

Email Ricky Garcia (ricky.garcia@dshs.texas.gov) to let DSHS know you would like to host a vaccine clinic. Please include the following information:

- 1. The name and address of the Chamber of Commerce hosting the clinic
- 2. The approximate number of people you'll invite to your vaccine clinic (at least 35)
- Whether you want DSHS to provide staff for your clinic, or whether you have an established relationship with a vaccine provider
- 4. Contact information for the person who will help coordinate your event with DSHS



#### Step 2

DSHS will contact you on next steps to schedule your vaccine clinic.



#### Step 3

You invite Chamber members and their employees to attend your clinic.

Thank you for helping us protect Texans from COVID-19.

Follow us @TexasDSH









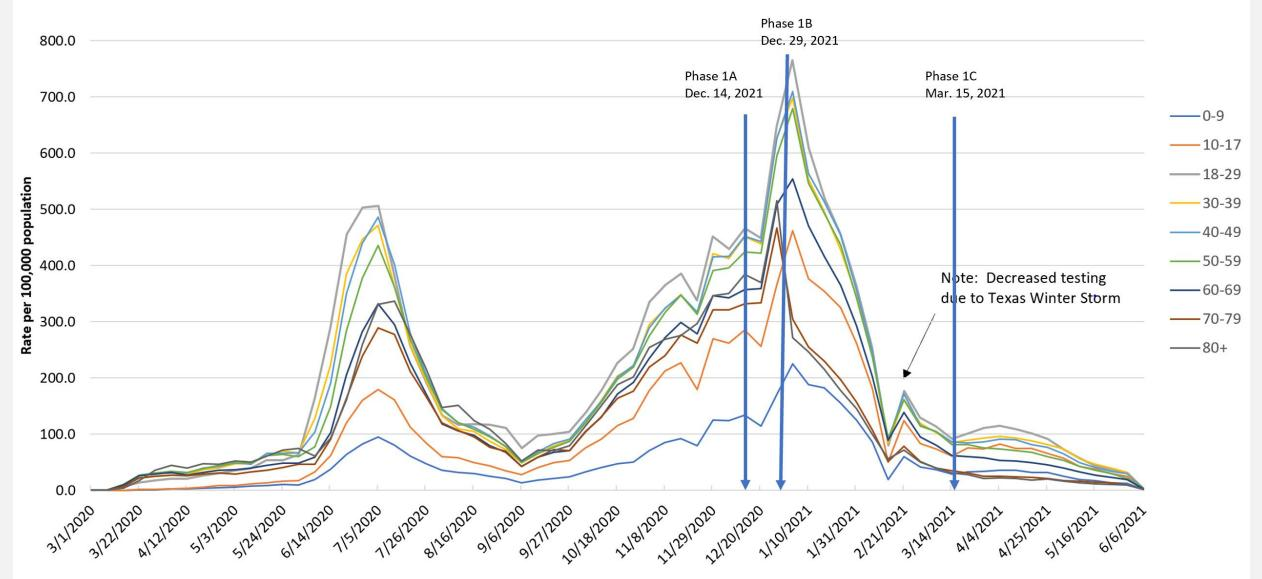






# The impact of COVID-19 vaccinations on hospitalizations and fatalities in Texans

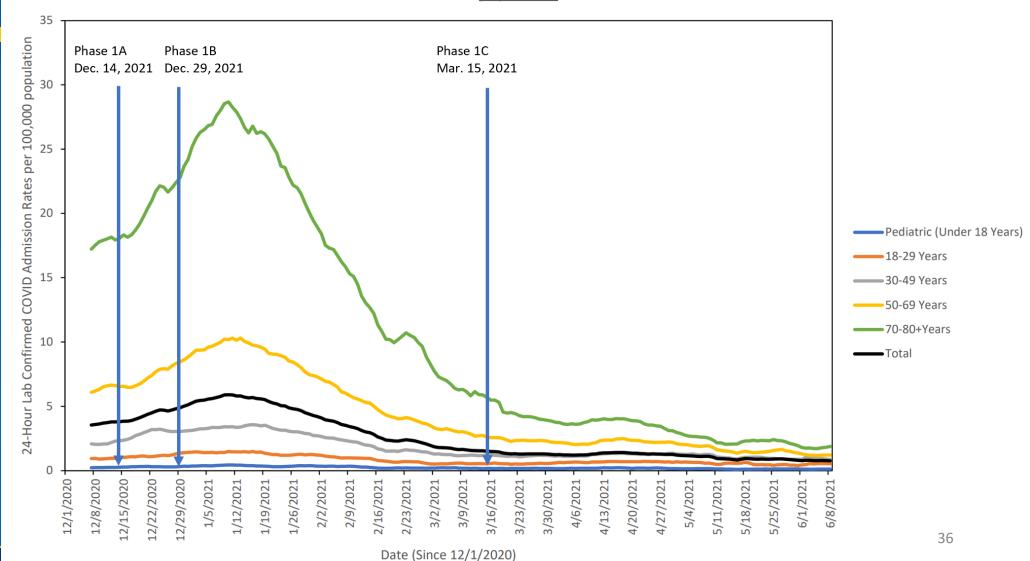
## PCR-positive SARS-CoV-2 Rates\* by Week of Specimen Collection Date and Age Group in Texas (3/1/20-6/10/21, n=2,874,082)



#### 7-Day Rolling Average of 24-Hour Lab Confirmed COVID Hospital Admission Rate by Age per 100,000 population: 12/01/20 - 06/08/21

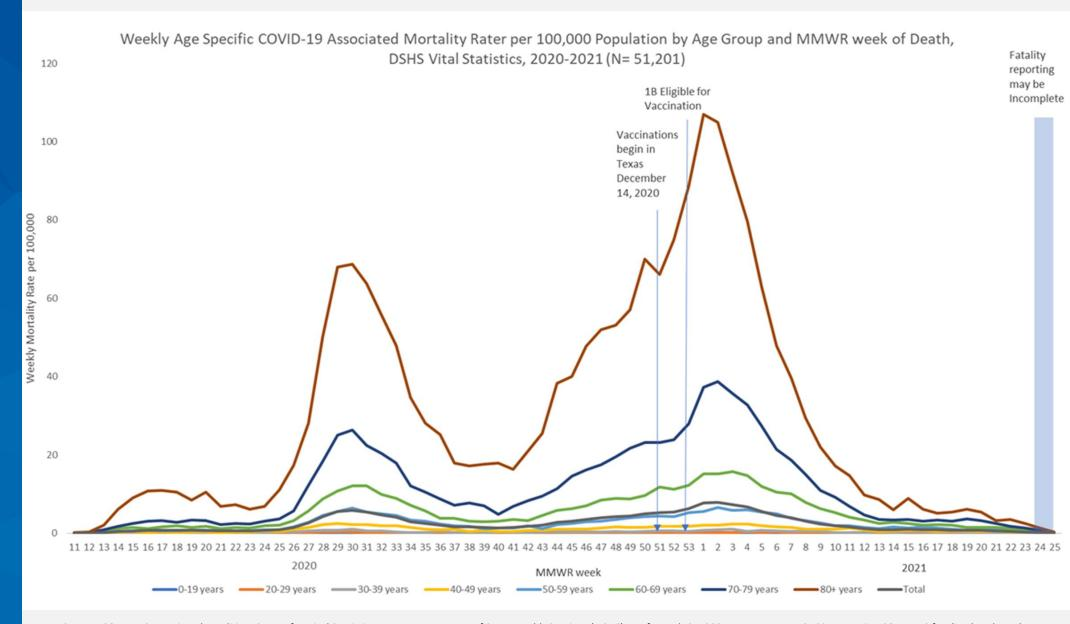
#### Statewide:

Statewide: 7-Day Rolling Average of 24-Hour Lab Confirmed COVID Hospital Admission Rate by Age per 100,000 population





Texas Department of State Health Services





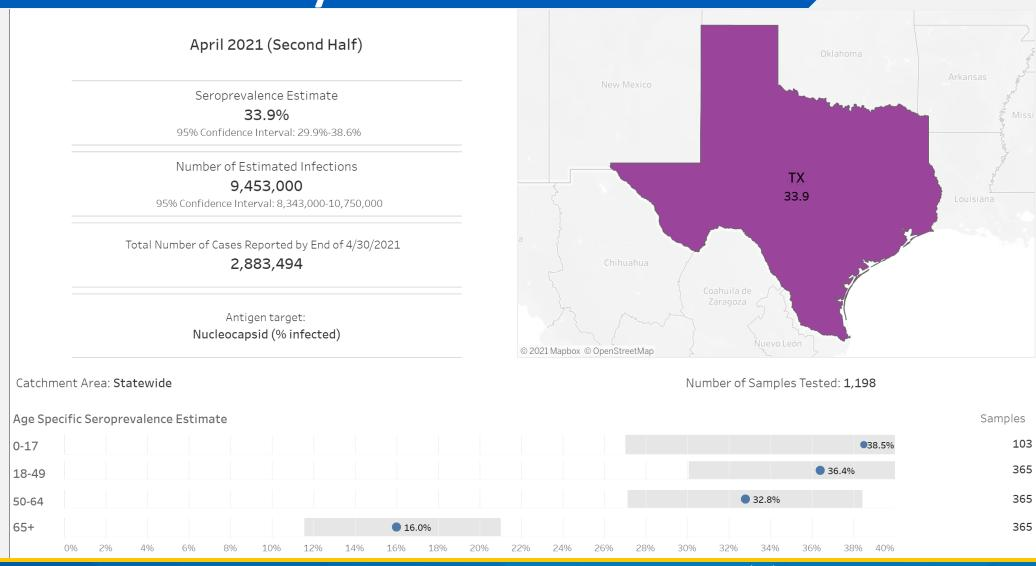
Texas Department of State
Health Services

Data Source: COVID-19 associated Fatalities, Center for Vital Statistics, Texas Department of State Health Services (DSHS) as of March 24, 2021. Data Notes: DSHS is reporting COVID-19 fatality data based on death certificates. A fatality is counted as a COVID-19 fatality when the medical certifier attests on the death certificate that COVID-19 is a cause of death. Fatalities are displayed by age group and date of death, presenting a more complete view of deaths over time. DSHS graphs reflect the date of death, and weekly totals may change as death certificates are filed or a mended. By law, death certificates must be filed within 10 days of death and may be a mended later. Data displayed should be treated as subject to a mendment, including date of death.



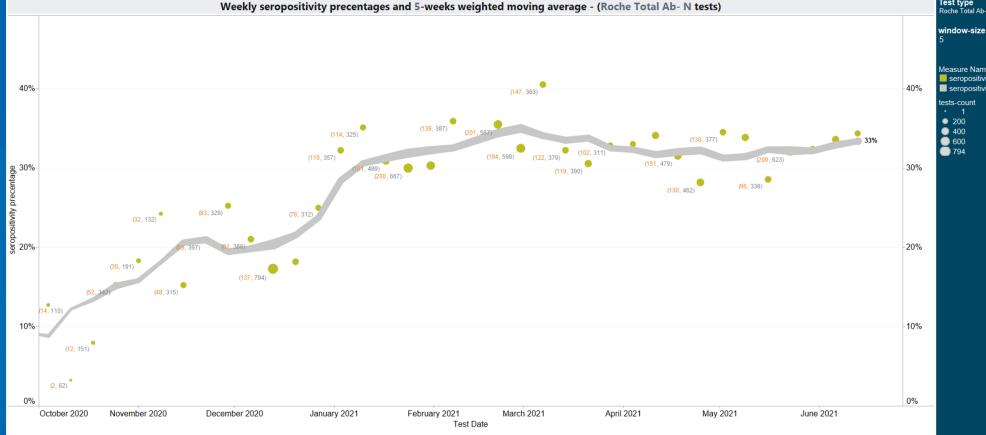
## **Population Immunity**

## **CDC: Nationwide Commercial Laboratory Seroprevalence Survey**



## **Texas CARES- Preliminary Findings**







Texas Department of State Health Services

The weekly trends of seropositivity precentage and seropositivity weighted moving average along Test date. Color shows details about seropositivity precentage and weighted moving average. Size shows participant-count. For pane Seropositivity precentage: The marks are labeled by (positive-count, participant-count). For pane Weighted moving average. The marks are labeled by weighted moving average. Thickness of weighted moving average line is proportional to participant-count. The data is filtered on TestType.

Weighted moving average = WINDOW\_SUM( positive-count , -windowsize/2, +windowsize/2 ) / WINDOW\_SUM( participant-count , -windowsize/2, +window-size/2 ). windowsize is selected by user

#### **COVID-19 Vaccination in Texas**

DSHS is partnering with vaccine providers across the state to ensure vaccine will be accessible to all Texans at no cost. Visit the DSHS COVID-19 Vaccine Information page for more details on phases and tiers, and other vaccine info here:



#### Texas Department of State Health Services

https://www.dshs.texas.gov/coronavirus/immunize/vaccine.aspx

#### Percentage Measure to Show

- Percentage of Population 12+ Vaccinated with At Least One Dose
- Percentage of Population 12+ Fully Vaccinated
- Percentage of Population 65+ Vaccinated with At Least One Dose
- Percentage of Population 65+ Fully Vaccinated

57.24% of Texas State Population Vaccinated Percentage of County Population Vaccinated 19.07% 99.99%

This dashboard is updated by 4:00 pm each day with data as of 11:59 pm the previous night. See the About the Data tab for more information on data sources.

#### Percentage of Population Vaccinated for COVID-19

Doses Administered

24,600,172

People Vaccinated

13,777,559

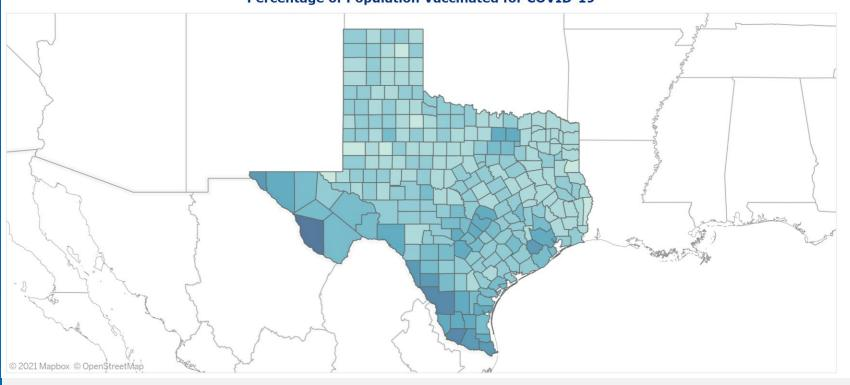
People Fully Vaccinated

11,784,663

State Doses Shipped

21,597,840

Last Updated: 06/27/2021 12:30 pm





**Texas Department of State Health Services** 

#### **COVID-19 Vaccination in Texas**

DSHS is partnering with vaccine providers across the state to ensure vaccine will be accessible to all Texans at no cost. Visit the DSHS COVID-19 Vaccine Information page for more details on phases and tiers, and other vaccine info here: <a href="https://www.dshs.texas.gov/coronavirus/immunize/vaccine.aspx">https://www.dshs.texas.gov/coronavirus/immunize/vaccine.aspx</a>



Texas Department of State Health Services

Percentage Measure to Show

- Percentage of Population 12+ Vaccinated with At Least One Dose
- Percentage of Population 12+ Fully Vaccinated
- Percentage of Population 65+ Vaccinated with At Least One Dose
- Percentage of Population 65+ Fully Vaccinated

**48.96%** of Texas State Population Vaccinated

Percentage of County Population Vaccinated

14.88%

85.20%

This dashboard is updated by 4:00 pm each day with data as of 11:59 pm the previous night. See the About the Data tab for more information on data sources.

Doses Administered

24,600,172

People Vaccinated

13,777,559

People Fully Vaccinated

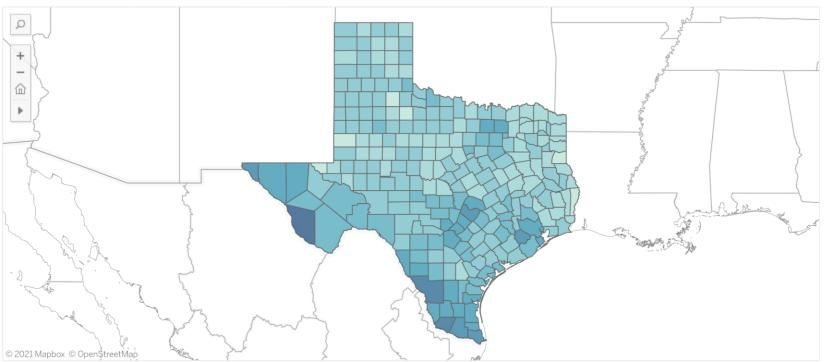
11,784,663

State Doses Shipped

21,597,840

Last Updated: 06/27/2021 12:30 pm

#### Percentage of Population Vaccinated for COVID-19



TEXAS
Health and Humar
Services

Texas Department of State
Health Services

## **Estimated Population Immunity**

- Herd (population) immunity is resistance to spread of infection when a large proportion of a population has immunity
- Natural Immunity
  - Confirmed cases as of 6/27/2021: 2.54M
    - Infections likely 3-4 times higher than confirmed cases
      - Est. proportion of population previously infected: ~26%-35%
    - Recent seroprevalence measurements: 33-34%
- Vaccine Immunity
  - Total Texans fully vaccinated as of 6/27/2021: 11,784,663
    - Proportion of Texans fully vaccinated: 41%
  - Proportion of Texans not eligible for vaccine: ~17%

# Important Considerations for Population Immunity

- Varying transmissibility between variants
  - Previously circulating SARS-CoV-2 vs B.1.1.7 vs B.1.617.2
- Waning immunity after natural infection and vaccine
- Varying levels of protection from vaccines
  - 1 vs 2 doses of vaccine
  - Different vaccine types
  - Different variants
- Uneven vaccination coverage
  - Age groups
  - Geographic areas
- Attainability

## Thank you!



dshs.texas.gov/coronavirus

Follow TexasDSHS on Twitter, Facebook, YouTube and Instagram or visit www.dshs.texas.gov