## HEALTH PROFESSIONS RESOURCE CENTER

Figure 1. Total SOTPs

HEALTH PROFESSIONS RESOURCE CENTER Under the Governance of the Statewide Health Coordinating Council



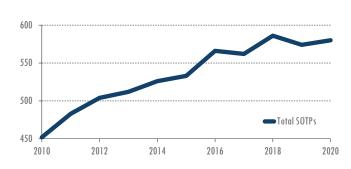
# TRENDS, DISTRIBUTION, AND DEMOGRAPHICS

## **SEX OFFENDER TREATMENT PROVIDERS**

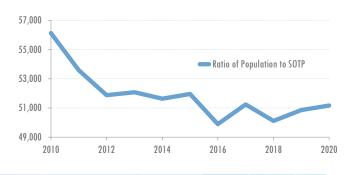
## Sex Offender Treatment Provider Growth Trends

This fact sheet is an overview of the trends, distribution, and demographics of sex offender treatment providers (SOTPs) in Texas. In 2020, there were 580 actively licensed SOTPs in Texas.

- This number represented a 8.8% increase since 2015 and a 28.3% increase since 2010.
- Relative to population growth, the size of the SOTP workforce has improved by 8.9% over the past 10 years.



#### Figure 2. Ratio of Population to SOTP



## **Geographic Distribution of Sex Offender Treatment Providers**



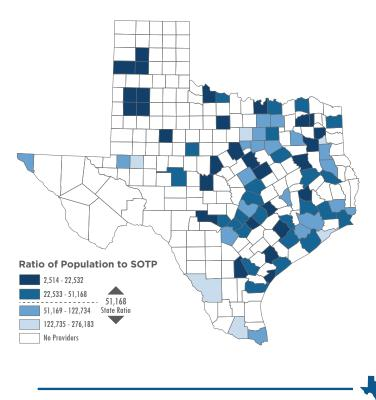


Table 1. Ratio of Texas Population to SOTP by GeographicDesignation

Geographic Designation	Ratio of Population to SOTP	
Metropolitan	51,773	
Non-metropolitan	46,538	
Border	113,576	
Non-border	48,357	
Texas	51,168	

SOTPs were not evenly distributed throughout border and non-border counties, and were more evenly distributed in metropolitan and non-metropolitan counties.

- Per capita, non- metropolitan counties had 1.1 times as many SOTPs as metropolitan counties.
- Per capita, non-border counties had 2.3 times as many SOTPs as border counties.

# **Demographics of Sex Offender Treatment Providers**

### **Gender of Sex Offender Treatment Providers**

In 2020, 58.0% of SOTPs were female and 42.0% were male.<sup>1</sup>

### Age Distribution of SOTPs by Gender

Within 10 years, 54.8% of the current Texas SOTP workforce will be over 65 years of age.<sup>2</sup>

- 32.8% of active SOTPs in Texas were over 65 years of age in 2020.
- Of SOTPs over the age of 55, 51.3% were men.

#### Table 2. Age Distribution of SOTPs by Gender

Age Group	Female	Male	Total
≤35	28	6	34
36-40	11	8	19
41-45	12	4	16
46-50	27	15	42
51-55	30	15	45
56-60	27	12	39
61-65	20	17	37
>65	45	68	113
Total	200	145	345

 $^{\scriptscriptstyle 1}$  Gender data were available for 345 of 580 SOTPs.

<sup>2</sup> The earliest retirement age for social security is 62.