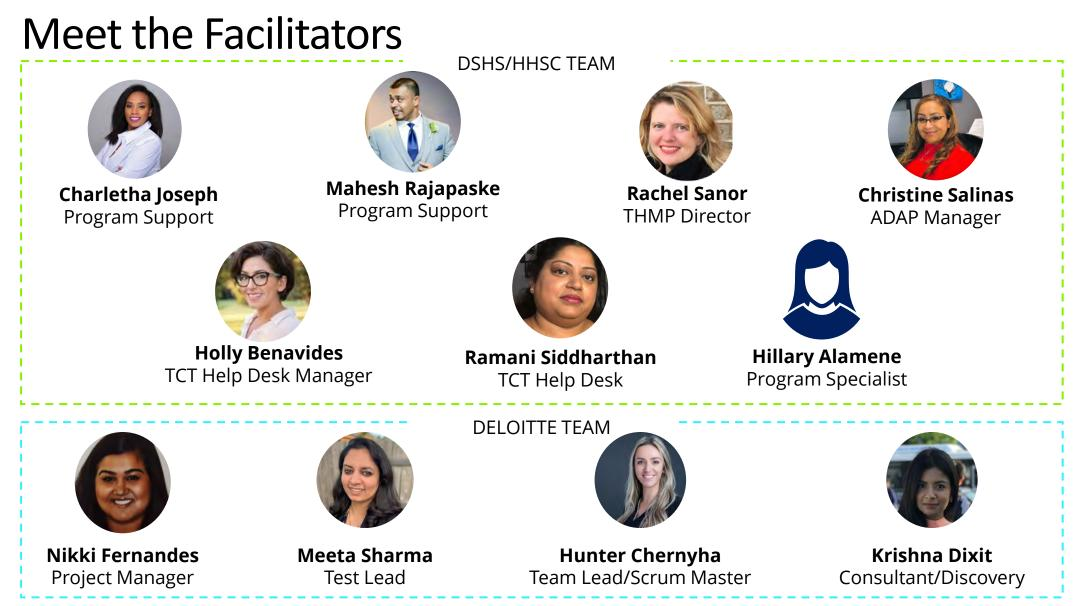
Take Charge Texas (TCT) User Engagement Session June 28th, 2023



2 | Copyright © 2023 Deloitte Development LLC. All rights reserved.

Agenda

- 1 Introduction & Overview of Objectives
- 2 TCT Survey Response
- 3 TCT Roadmap
- 4 System Overview: New TCT Features
- 5 Gathering Your Feedback

6 Close Out & Next Steps

How to Ask **Questions:** All lines are muted. We will save time for your feedback & questions throughout the presentation. Please come off mute and ask questions at that time!

Poll Everywhere

Poll Everywhere

Please navigate to the following Poll Everywhere Link to respond to the following question:

If you are a **DSHS Staff member**, please use this link: **PollEV.com/tctdshsstaff**

If you are **not** a DSHS Staff member (agency workers, etc.), please use this link: **PollEV.com/tctnondshsstaff**

What do you hope to learn through this session?

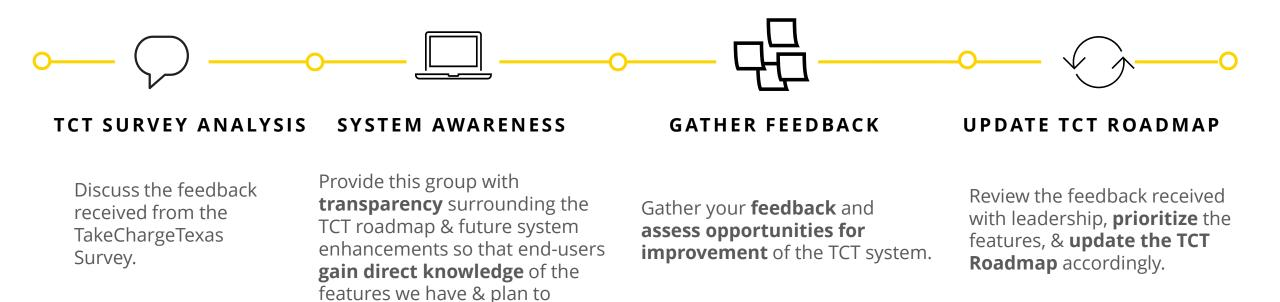
4 | Copyright © 2023 Deloitte Development LLC. All rights reserved.



Ę


Today's Objectives

The objective of today's session is to provide an overview of new features implemented in the TCT system and gather your feedback to ensure the features we plan to implement in the future result in improved client service delivery and health outcomes for people with HIV in Texas.



implement in TCT.

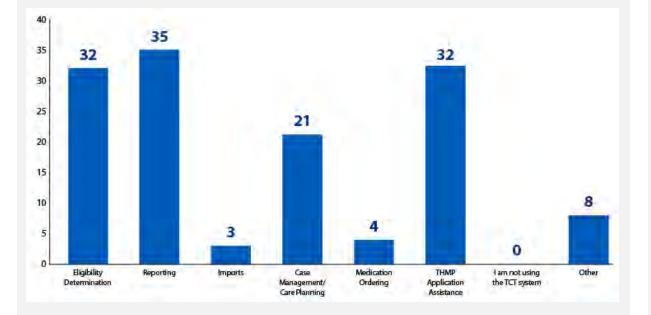
TakeChargeTexas Survey



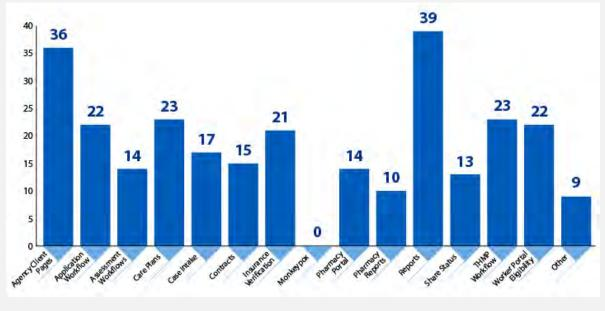
TakeChargeTexas Survey

Our team had shared a brief survey to gather additional feedback, suggestions, or recommendations for the TakeChargeTexas application. Your anonymous responses are collated below.

How are you using the TCT system today?



What enhancements would improve challenges you face with using the TCT system?



35

30

25

20

15

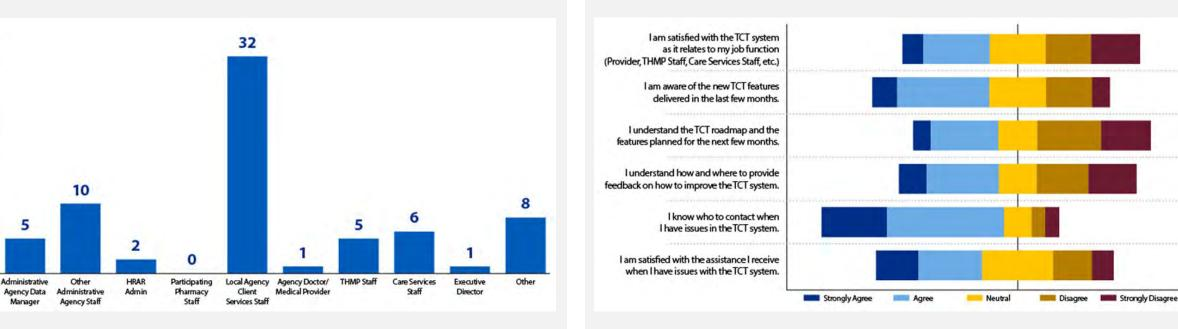
10

TakeChargeTexas Survey

Our team had shared a brief survey to gather additional feedback, suggestions, or recommendations for the TakeChargeTexas application. Your anonymous responses are collated below.

TCT Survey Respondents' Role Function

TCT Survey Respondents' Ranking



TCT Roadmap



Project Plan: Successfully Completed Features

The graphic below represents the features & user stories our team has developed since initiation of Enhancements in January 2023.



SPRINT 1

Focused on RSR submission in TCT System, supporting multiple agencies as they submitted the annual report, in addition to establishing a new client creation process.



SPRINT 2

Focused on establishing the framework to initiate an automated client merge process, in addition to features for task board which provided a seamless workflow for TCT users.

Sprint 3

Merges

'My Needs'

Categories

Agency Portal

Permissions

Updating Task Board

Edit THMP Subprograms

Client Merge Report

Adding New Case Note

• Updating Share Status in

• Exception Messages for Failed

Client Merge Automation Rules

Allowing for Private Case Notes

Split CARE & THMP Services in



SPRINT 3

Focused on establishing an automated client merge process which reduced the lengthy manual client merge process, updating Share Status capabilities, and enabling the privatization of Case Notes



SPRINT 4

Focused on the creation of a drug regimen override process as well as other Pharmacy Portal enhancements, and the introduction of Standard Deduction process for determining THMP Eligibility



Focused on the establishment of pharmacy site creation as well as pharmacy order creations. Provided additional features in maintaining client status activities

Sprint 1

F

- Client Import into TCT
 & New Client Creation
- TCT Client Import Successful Creation
 TCT Client Import –
- Failed Creation
- Adding EUCI Code as a Search Parameter
 Updating 'Sex at Birth'
- Opdating Sex at Birth to an Editable Field

Sprint 2

- Identification of Potential
 Duplicates
- Client Merge Automation
 Rules
- UI Screen: Duplicate Client Report
- Inactivating 'Apply Now' for Linked Clients
- Updating Filters to Multi-Select Values
- Addition of THMP Subprograms
- Addition of Date Submitted Filters

User Stories

Sprint 4

- Manage Approvals & Denials Of Client Regimen
 Overrides
- Add Pharmacy Information To Shipping Details
- Order Override Request
- Day Supply Limitations On Add Prescribed Drug & Worker Portal Order Screens
- Client Merge Report Agency Filter
- Drug Approval & Regimen Drop Date Details
- Submitting Client Regimen Overrides
- Separate Spouse/Partner/Common Law Relationship
 Options
- Standard Deduction Reference Table Management
- Standard Deduction THMP Adjusted Household FPL

Sprint 5

- Creation of Secondary Sites
- Assigning Secondary Sites to Clients
- Display Additional Client Results on Order
 Dashboard
- Open Order Enhancements
- Agency Assigned ID Numbers (AIDN)
- Prevent Updates to THMP Subprograms on Task
 Board from Updating Application History
- Addition of Emergency Screening Questionnaire
 Page to All Applications
- Update Permissions for Inactivating Clients
 - Allow Access to Profiles of Inactive Clients

10 | Copyright © 2023 Deloitte Development LLC. All rights reserved.

Project Plan: In Progress Features

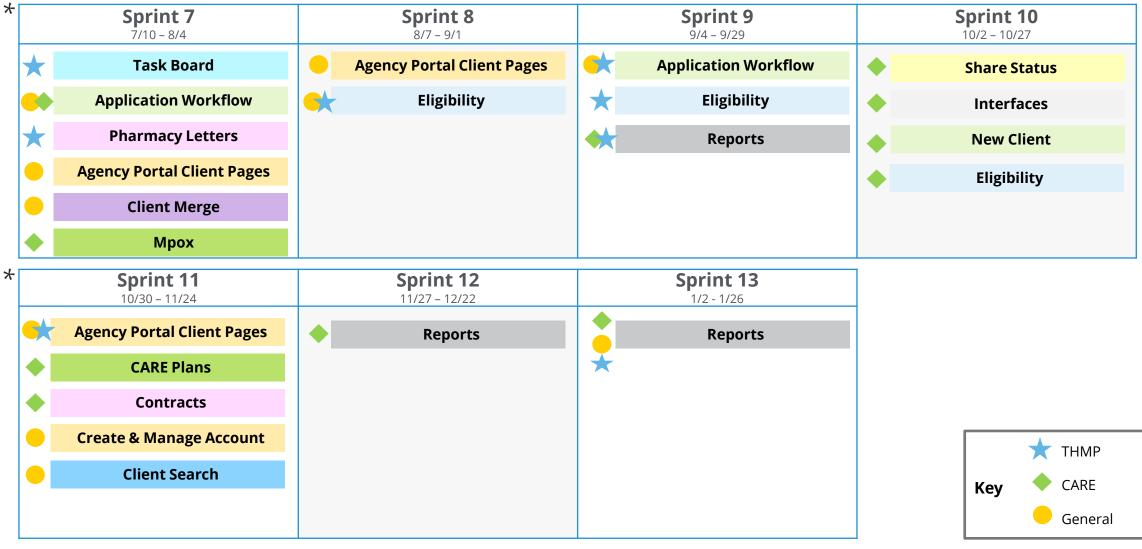
The graphic below represents the features & user stories our team is currently consuming for Sprint 6.



F

Project Plan: Upcoming Features

The user stories below indicate all Highest & High priority stories in the backlog.



*This project plan is subject to change as priorities may change.

Poll Everywhere

Poll Everywhere

Please navigate to the following Poll Everywhere Link to respond to the following question:

If you are a **DSHS Staff member**, please use this link: **PollEV.com/tctdshsstaff**

If you are **not** a DSHS Staff member (agency workers, etc.), please use this link: **PollEV.com/tctnondshsstaff**

How beneficial are the upcoming TCT System enhancements for your role? Please click on the appropriate number to submit your answer.



System Overview: **New** TCT Features



Live Demonstration of TCT Features

TCT Features Video Presentation

- <u>Sprint 5: Agency Assigned ID Numbers (AIDN)</u>
- Sprint 5: Updates to Permissions for Inactivating Clients & Access to Profiles of Inactive Clients
- <u>Sprint 5: Display Additional Client Results on</u> <u>Order Dashboard</u>
- <u>Sprint 5: Preventing Updates to THMP</u> <u>Subprogram on Task Board from Updating</u> <u>Application History</u>
- Sprint 5: Emergency Screening Questions for All Applications & COBRA Emergency Applications
- Sprint 5: Open Order Enhancements
- Sprint 5: Creation & Assignment of Secondary Sites



Gathering Your Feedback



Poll Everywhere

Poll Everywhere

Please navigate to the following Poll Everywhere Link to respond to the following question:

If you are a **DSHS Staff member**, please use this link: **PollEV.com/tctdshsstaff**

If you are **not** a DSHS Staff member (agency workers, etc.), please use this link: **PollEV.com/tctnondshsstaff**

What additional items would you like to see for these sessions?



How to Provide Feedback to TCT?

The TakeChargeTexas Portal, is a system of a goal to benefit all end users – providers, admins and clients. To achieve future growth and scale, we request you to provide your suggestions and feedback.

Our team always welcomes your feedback! Please feel free to reach out to Charletha Joseph at Charletha.Joseph@dshs.texas.gov. Reasons to Provide Feedback




TCT System will include enhancements that cater to your responsibilities!



Your Clients will benefit with the Enhancements and Maintenance of the System!

Next Steps



Upcoming Activities

Please reach out Charletha & Mahesh for any questions related to this presentation.



Charletha Joseph

Charletha.Joseph@dshs.texas.gov



Mahesh Rajapakse Mahesh.Rajapakse@dshs.texas.gov C f

Our team will **share this presentation** with this group following this session.



Our team will host the **next TCT User Engagement session** on Wednesday, July 19th.

Thank You!

Ţ

System Overview: **New** TCT Features



Feature Updates: Sprint 5

Update Permissions for Inactivating Clients

Specific roles will have the ability to change the Status of a Client.

Note:

By selecting 'Yes' to share your status, Take Charge Texas allows your HIV service providers to share your Personal Health Information with each other, saving you both time and paperwork. For most clients, you will only need to provide your information once and will not have to complete multiple applications at each organization you access for services. This allows providers to coordinate services and referrals more easily for and with you.

By selecting 'No' to share your status, you will need to complete an application and verify your eligibility documents for each program and at each organization you access for services. This will increase the time it takes to process your application and the amount of paperwork you will be required to submit each time you visit a new provider.

ihare Status *	Is Client Active?		
Yes	\$ Active	÷	
	 Select		
	Active		
	Inactive		

User roles outside of those listed in the 'Update' will not have the ability to change the Status of a Client as seen below.



The ability to inactivate clients has been restricted to the following roles: TCT Admins, AA Data Managers, ADAP Data ManAdmins, and DSHS Data Team.

Additionally, Admins can now change these roles as needed in the future.

Allow Access to Profiles of Inactive Clients

Basic Medical Info

Health Details

Note: All fields marked * are required. If you need assistance, please use the Help button at Entry to Care poi

	Add a Note Select Note Care
Primary Care Type *	Psychothera
Unknown	Help Text : Please note th only be visible
Clinic Name	category. Note *
Clinic Phone Number	_
(***)***	You have 8000
Primary Care Physician	
-	

Only the Case Notes section will have editing permissions, providing users with the ability to continue adding notes for Inactive clients.

	a Presente	
Psychotherapy	 Private 	
Help Text :		
	e entering is categorized as a private case note and will s to be visible to others, please select a different note	
Note *		

TCT Users will have read-only access to the profiles of Inactive clients so they can retrieve/refer to information as needed, and access past medical history of client.

The only page that is available for editing on Inactive clients is Case Notes within the Case tab, so that TCT users can continue to enter notes on Inactive clients.

Feature Updates: Sprint 5

Addition of Emergency Screening Questionnaire Page to All Applications

Emergency Screening

Please t	fill out this quick screener before continuing with registration of the second s	tion.		
Are you und	der 24 years old?			
O No	() Yes			
Are you pre	egnant?			
O No	O Yes			
Are you exp	periencing homelessness?			
O No	O Yes			
Have you be	een recently incarcerated (in the last 6 months)?			
O No	O Yes			
Is your CD4	4 count below 100?			
O I don't	't know O No O Yes			
Have you be	een out of care for more than 6 months?			
O No	() Yes			
Back			Save & Exit Cont	tinue

The following application types will display the Emergency Screening questionnaire: Referral, Self-Attestation, Re-certification, and Change Request (in addition to New Applications).

If Client has selected 'Yes' for the question of 'Do you have COBRA or lost my Employer Health Insurance and are interested in COBRA?', then the Emergency App column on the Task Board would be populated as 'Yes'.

My Insurance

	urance De											
Not	e: All fields m	arked * are	required. If	you need assistant	ce, please us	e the Help b	utton abov	e.				
Doy	ou have any of	the following	insurance ber	nefits? (Select all that	apply)							
cc	DBRA ×					× •						
cor	BRA											
NOT	TE: The Cons	olidated Or	nnibus Budg	et Reconciliation A	Act (COBRA)	gives worke	rs and thei	r families w	ho lose th	eir health b	enefits the	
righ	t to choose to	o continue g	roup health	benefits provided	by their gro	up health pla	an for limite	ed periods	of time.			
	ou have COBR		mployer Healt	th Insurance Ha	ive you alread	y submitted y	our COBRA p	oaperwork?				
-	I don't know	0	() Yes	C) I don't kn	ow OI	No O	Yes				
0	I don't know	() No	U fes									
Client	Client Name	Birth Date	Task Type		THMP	Emergency		CARE	THMP			
			the state of the s	Programs	Subprogram	App 17	Date Submitted	Status	Status	HOPWA Status	Agency	THMP Region
400007	Ernest Tobias	06/02/1977	Application	CARETHMP.HOPWA	ADAP	App IF					Agency 4801 - Panhandle AIDS Support Organization	THMP Region

TCT users will be able to view the Emergency Screening questionnaire screen on all application types to determine if it needs to be expedited.

Additionally, if clients indicate they have COBRA insurance on their application, this will now display as an Emergency Application on the Task Board.

Feature Updates: Sprint 5

Prevent Updates to THMP Subprograms on Task Board from Updating Application History

Task Board

CARE Status			THMP Status			HOPWA Sta	itus		A	opplication 1	Гуре	
Select an Optio	on	•	Select an Op	tion	•	Select an	Option		•	Select an	Option	
HMP Region			THMP Subprogr	ams		Client ID Birth Month						
Select an Optio	on	•	Select an Op	tion	•	420219				Select an	Option	
Submitted Start Da	ite		Submitted End I	Date								
ΜΜ/ΟΟ/ΥΥΎΥ		曲	MM/DD/YYY	ev.	曲							
								×	Clear	Search	Q Sea	rch
												_
											x 🖬	Å
Client Client ID Name	Birth Date	Task Type	Programs	THMP Subprogram	Emergency App	Date Submitted	CARE Status	THMP Status	HOPWA Status	Agency	THMP Region	
	Birth Date 05/13/2007	Task Type Application	Programs CARETHMP.HOPWA							Agency 4804 - Prism Health North Texas Part b		Action
ID Name	06/13/2007		CARETHMP.HOPWA	Subprogram	App Ves	Submitted	Status	Status Submitted	Status	4804 - Prism Health North Texas Part b	THMP Region San Antonio/Austin	Action
ID Name 420219 UBy Tester	05/13/2007	Application	CARETHMP.HOPWA	Subprogram	App Ves	Submitted	Status	Status Submitted	Status Submitted	4804 - Prism Health North Texas Part b	THMP Region San Antonio/Austin	Actio
ID Name 420219 LiBy Tester Classet TD: 42	05/13/2007	Application OTY	CARETHMP.HOPWA	SPAP	App Ves	Submitted	Status	Status Submitted Client D X Data	Status Submitted	4804 - Prism Health North Texas Part b	THMP Region San Antonio/Austin	Action

When a TCT User updates the THMP Subprogram on the Task Board, this change will not be reflected on the Application History so that users can access the client's original selection on their application.

25 | Copyright © 2023 Deloitte Development LLC. All rights reserved.

Agency Assigned ID Numbers (AIDN)

When adding new provider agencies on Agency Specific Information page, users can enter the Agency Assigned ID Number (AIDN) for each provider agency.

Agency Specific Information				
UCI ID : 34CE676DA4606710D7C4826A64B7D494C793F79DU				
		0	Add Record	
	-15	×		Z
Provider Agency	Agency Assigned ID Number (AIDN)		Acti	ions
4805 - Special Health Resources for Texas, Inc.	182942004		/ Edi	•
4813 - (Inactive) Brazos Valley Community Action Agency	TR7390U		/ Edit	t

An additional field titled 'EUCI ID' is added in for the Client as a read-only text at the top of the Agency Specific Information page.

Agency Specific Information

EUCI ID: 346F107D55A8B580AD8CA6C29B3767B53E2D1933U

TCT Users will be able to capture a client's Agency Assigned ID Number (AIDN) across different providers so that clients can be searched using this data.

Feature Updates: Sprint 5

Creation of Secondary Sites

TCT Admins can indicate the Site Usage Designation of a pharmacy, as well as add notes for each pharmacy on the Pharmacy Details page.

Pharmacy Name *	Pharmacy Code	Ucenta #*			
Conkact	Primary Phone *	Medicaid ID			
	(0+0) 000-0004				
mail	Secondary Phone	Windor ID *			
lillytester@mailinator.com	(688) 688 6888				
at	Contract Effective Begin Date	Contract Effective End Date			
(10) WEINI	MARIE 2019/1/	MM/DD/20191			
Approved Date	Dropped Date	Max Client Reached?			
MM/bBrygn	19935207777 8	O No O Yes			
Wax Client Threshold	Site Usage Designation *	Notes.			
	Solect *				
	Soloct Both Primary Participating Pharmacy Secondary Site				

If the value of Site Type is 'Secondary Site' or 'Both', as indicated by TCT Admins, the populated data will appear as a hyperlink for users.

Pharmacy Code	Pharmacy Name	Address	City	Zipcode	Site Type O	ffective Begin Date	Effective End Date	Max Client Reached
946	pharmacy EIGHT	123 Main St	San Antonio	75336	Both			YS

Upon selecting the hyperlink, a pop-up will appear with the data saved on the Pharmacy Details page for the Notes field.

Notes	
This is a test.	
	Close

TCT Admins will be able to indicate whether a Pharmacy is a 'Primary Participating Pharmacy', 'Secondary Site' or Both.

Once selected, all users can view this Site Type information, in addition to Notes, when searching for pharmacies.

26 | Copyright © 2023 Deloitte Development LLC. All rights reserved.

Feature Updates: Sprint 5

Assigning Secondary Sites to Clients

On the Assign/Change Pharmacy page of the client dashboard, two separate Pharmacy Search sections have been created to search and assign both Primary Pharmacies and Secondary Sites to clients.

Pharmacy Search

	Proceptions of New O	01	
Conte			
			Q. Searc
	No pharmacies found matching your search	otheria.	
ondary Site Search			
the second stand at a state of the second	requirements and can only be exequent by THMP. This is not intereded for Of you believe you need a Secondary Site for your medications.		
	Secondary Sta Name	Ou	

Worker Portal Order Screen

Use the filters below to populate the available medications available to order for clients. Selecting 'Add To Order' does not submit the order but only saves it to the open order. To start order submission, select the 'Review Order' button. Note: Pharmacists can only order for clients within their own pharmacy.

Clent D						Client First Name O				Client Last Na	ma O			
100049														
D.O.B.						Pharmacy ID				Pharmacy Na	me 0			
AMM/DD/	ww.				鎆									
Client Status	0					THMP Eligibility Status				THMP Subprogram				
Active 2					*	Approved				ADAP				
											₹ s	ioarch	X Clea	r Search
													8	
Phenacy	Giere D	Oium Name	DOS	Trada Name	Gesteric Name	Dosage Strength	Measure	Form	Day Supply	Guantity	Last Order Date	Medicaid/OHP 10	Min Day Supply	Select
946	100049	Districtor	tum/tiet	VINEAD	webe	Desirgs Strength 200	145	14	Ros Supply 90	Country	06/06/2023		32	Select

A secondary site can only be assigned to a client when a drug that requires an override is displayed on a client's drug regimen with 'Approved' status.

Once assigned, the Primary Pharmacy and Secondary Site will reflect at the top of the client's Assign/Change Pharmacy page, as well as the client's HIV Medication Information page.

On the Worker Portal Order Screen, drugs that require an override will display the Pharmacy ID of the client's assigned Secondary Site. If a drug does not require an override, it will display the Pharmacy ID of the client's Primary Pharmacy.

HRAR Admin, ADAP Data ManAdmin, or ADAP Order Processor will be able to assign a secondary site to clients so that they can order specialty medications from a restricted set of specialty locations.

27 | Copyright © 2023 Deloitte Development LLC. All rights reserved.

=

Feature Updates: Sprint 5

Display Additional Client Results on Order Dashboard

There are new search filters available on the Worker Portal Order Screen: Client Status, THMP Eligibility Status, and THMP Subprogram.

Client ID D.O.B.		Client First Name 0		Client Last Name 0	
Client Status 0		THMP Eligibility Status		THMP Subprogram O	
Active		Approved		ADAP +	

Users will not have the ability to select clients for orders using the Select column unless the client is Active, ADAP-approved, and not on a manual hold.

If the client does not meet these conditions, a hyperlink will be displayed in the Select column, titled 'Order Denial Reasons' which will show the reason why the client is not eligible to order medications.



TCT users will be able to view all clients on the Worker Portal Order Screen when placing medication orders, regardless of whether they are eligible to receive medications, so that Users can easily determine why a client is not able to order medications.

Feature Updates: Sprint 5

Open Order Enhancements

Orders			Orders			
The orders screen allows you to view previously submitted and open orders. To create a new order, select the 'Add Order' button.			The orders screen allows you to view previously submitted and open orders. To create a new order, select the 'Add Order' button. Order ID Order Submission Start Date 0 Order Submission End Date 0			
Order ID	Order Submission Start Date 0	Order Submission End Date 0				
	MM/DD/YYYY #	MM/DD/YYYY	Order Creation Start Date	Order Creation End Date	Pharmacy ID	
Order Creation Start Date	Order Creation End Date	Pharmacy ID	MM/DD/WYY · · · · · · · · · · · · · · · · · ·			
MM/DD/YYYY	MM/DDAYYYY #		Status 0	Client ID		
Status O	Client ID	,	Select ÷			
Select +			All Open(Empty)			
			Open(Started) Shipped	X Clear Search	Q Search Add Order	
		a la companya da companya d	Submitted Warehouse Received			
	× Clear Search	Q Search Add Order		J		

TCT Users can easily search for Open Orders on the Orders page, in order to return to these orders at a later time and ensure they are submitted to the warehouse.

The following new statuses have been created to enhance the search capability:

Open (Empty) orders indicate there are no line items associated with the order.

Open (Started) orders indicate there are line items tied to the order, but the order has not yet been submitted